# Register of Nationally Approved Gear

May 2019



Compiled by Dion Villella Stipendiary Steward On Behalf of C.O.S.C

Published by Racing Victoria, in conjunction with Racing Australia







#### **INDEX**

Blinkers / Visors	3
Closed Blinkers	4
Pacifiers	4
Winkers	5
Ear Muffs	5
Nose Roll	66
Nose Bands	6
Combination of Head Gear	7
Nasal Strips	
Bits & Pieces	8
Tail Chains	9
Tongue Ties & Clips	9
Boots	10
Bandages	11
Other Gear	12
Ear Plugs	12
Brow Band	12
Cornell Collar	13
Barrier Blanket	
Dually Headcollar	14
Blindfold & Stallion Chain	14
Barrier Extension	14
Bits	15
Approved Race Plates	22
Shoes	23

#### Introduction

One of the strengths of Australian thoroughbred horse racing is that owners, trainers and riders are able to travel to other areas in the knowledge that the conditions of racing are the same as in their own States or Territories. This is achieved by the establishment of national rules and practices. One policy practice is that the Australian Chairman of Stewards are constantly reaching agreement on a uniform approach to gear that is permitted under AR. 206.

#### AR.206

- (1) Except for other gear approved by the Stewards for trackwork, for a race, official trial, jump-out or trackwork all gear to be used on a horse must be approved by the Chairmen of Stewards and listed in the National Gear Registered.
- (2) Permission must be obtained from the Stewards prior to acceptance time for a race in order for a horse to race in any approved gear (including racing plates) listed in National Gear Register.
- (3) If permission is obtained under subrule (2), then, unless approval from or instruction by the Stewards is provided prior to acceptance time for a subsequent race, that gear is to be used without variation in subsequent races in which the horse participates.

Stewards may order the removal of any shoes, racing plates, equipment or gear from a horse which are not been approved or are in their opinion unstable, unsafe or ineffective, Under AR.20(g)

#### **BLINKERS / VISOR**



**Permission to Use/Remove:** The conditions of AR. 206 (1) & (2) apply to the use or removal of blinkers/visor blinkers subject to any policies in place in individual jurisdictions regarding the same.

**Specifications:** Blinkers must be open cupped, to permit a full forward and peripheral view with the cup not exceeding 6cm in width. Visor Blinkers must conform to the requirements for Blinkers provided that no more than 50% of the cup may be removed. Neither blinkers nor visor blinkers must not be cut back in anyway to reduce their original width.

**Proper application:** Blinkers/Visor Blinkers must be worn under bridle and have buckles or interlocking clips. **One-cupped Blinker/Visor Blinker:** One-Cupped Blinker/Visor Blinker may be used. The trainer must notify at acceptance what side it will be worn.

**Jumping races:** Only non-hooded Blinkers/Visor Blinkers which have been specifically approved by the Stewards may be worn in jumping races



Visor Blinkers



Blinkers for Jumping Races



#### **CLOSED BLINKERS**

- 1. Closed blinkers cups may not cover more than 50% of the eyepiece;
- Each horse fitted with closed blinkers must have full forward and peripheral view, to the satisfaction of Stewards, and
- The Stewards may order the removal of closed cup blinkers should they consider that prevailing track conditions are unsatisfactory or alternatively Stewards may order their substitution with open blinkers.





#### **PACIFIERS**

**Approval for use:** Pacifiers are approved for use for the purposes of AR.206, subject to the conditions set out in this rule.

**Specifications:** Pacifiers must be a strong mesh that will resume normal shape after compression.

**Proper application:** Pacifiers must be worn under the bridle.

**Jumping races:** Pacifiers are not permitted in jumping races

**Track conditions:** The Stewards may order the removal of pacifiers if in their opinion the track conditions are adverse to such use.




#### WINKERS

**Approval for use:** Winkers are approved for use for the purposes of AR.206, subject to the conditions set out in this rule.

Specifications: Winkers must be lambs' wool and not exceed 270mm in length and be of a reasonable thickness to allow adequate forward and peripheral vision.

Proper application: Winkers must be attached to the cheek strap of the bridle.

Use of Winkers with other gear: Winkers must not be used in combination with Blinkers/Visor Blinkers.



#### **EAR MUFFS**




**Approval for use:** Ear Muffs are approved for use for the purposes of AR206, subject to the conditions set out in this rule.

Specifications: Ear Muffs must be of wetsuit material, vinyl or cloth and must be attached by a buckle or interlocking clip.

Nothing to be inserted into horse's ears: No foreign material is to be inserted in the ears of any horse wearing Ear Muffs.

Red Ear Muffs Pre-Race Only: May be worn to the start, however, must be removed prior to being loaded into the barriers.







#### **NOSE ROLL**

**Approval for use:** Nose Rolls are approved for use for the purposes of AR.206, subject to the conditions set out in this rule.

**Specifications:** Nose Rolls must be made of lambs' wool and must be of a reasonable thickness to allow adequate vision.

**Proper application:** Must be positioned no further up the nasal bone than half way between nostrils and eyes.

Use of Nose Rolls with other gear: Prior to being permitted to wear a combination of Blinkers/Visor Blinkers or Winkers with a Nose Roll in a race, a two year old or unraced horse must trial to the Stewards satisfaction prior to acceptance time wearing the relevant gear.



#### CROSS OVER NOSEBANDS & NOSE BANDS

- (1) Approval for use: Cross-over, Hanoverian and Kyneton nosebands are approved for use for the purposes of AR.206.
- **(2) Dropped nosebands:** Dropped nosebands are **not permitted** to be used in any race, trial or track work.







Kyneton

Hanoverian

# COMBINATION OF HEAD GEAR

All items may be used in conjunction with ear muffs, brow band, and cross over nose bands



Blinker/Pacifier/Nose Roll Combination



Winker/Nose Roll Combination



Blinker/Pacifier Combination



Pacifier/Nose Roll Combination

#### COMBINATION OF HEAD GEAR

### NASAL STRIP



Blinker/Nose Roll Combination




**Approval for use:** Nasal Strips are approved for use for the purpose of AR 206, subject to the conditions set out in this rule.

Specifications: Nasal Strips must be of a design approved by the stewards.

no sharp edges.

Proper Application: Nasal Strips must be fitted as per the manufacturer's instructions.

#### **BITS & PIECES**



#### TAIL CHAINS



- (1) Approval for use: Tail Chains are approved for use for the purposes of AR.206(1), subject to the conditions set out in this rule.
- (2) Specifications: A Tail Chain must consist of 4 to 5 chain links of a size and weight approved by the Stewards.
- (3) Proper application: A Tail Chain must be fitted to the butt of the tail by rubber band, leather strap or elastoplast.

#### **TONGUE TIES & TONGUE CLIPS**



- (1) Approval for use: Tongue Ties and Tongue Clips are approved for use for the purposes of AR.206(1), subject to the conditions set out in this rule.
- (2) Specifications: Tongue Ties must be either nylonstocking, leather strap, rubber band and be at least 15mm in width and / or self-adhesive bandages (e.g. coflex and vetrap are permitted).
- (3) Proper application: All tongue ties are to be looped around the tongue and either attached to the bit or secured around the jaw. Tongue ties must be clearly visible at all times.
- **(4) Tongue Clips:** Tongue Clips must be rubber and attached to the bit. Tongue Clips with strap are also permitted.



#### **BOOTS**



- (1) Approval for use: Shin Boots, Tendon Boots, Bell Boots, Bumper Boots, Scalping Boots, Brushing Boots and Hock Boots are approved for use for the purposes of AR.206(1), subject to the conditions set out in this rule.
- (2) Specifications: All Boots must be a design approved by the stewards. They must be of good quality, light for racing purposes, and be secured with buckles or velcro provided it is fastened with electrical tape. Not by any other interlocking materials, press-studs, or by other means. All boots with velcro straps must be approved by stewards prior to being used.
- (3) Use of Boots with Bandages: Boots may be worn over the top of Self Adhesive or Adhesive Bandages but not over the top of other Bandages.
- (4) Bell Boots: Bell Boots must be rubber and, in design, must be securable only by pulling them over the hoof. Bell Boots that are detachable and that may be secured by buckles, Velcro or some other means are not permitted.
- (5) Rubber Ring







#### **BANDAGES**

- (1) **Standard bandages:** Standard bandages are approved for the purposes of AR.206(1) but must be stitched the full length on the outside of the leg in contrasting thread.
- (2) Self adhesive bandages (eg Coflex, Vetrap): Self adhesive bandages are approved for the purposes of AR.206(1), maybe stitched, or electrical tape applied at least two times around the circumference of the bandage.
- (3) Adhesive bandages (eg. Elastoplast): Adhesive bandages are approved for the purposes of AR.206(1) but must be stitched with contrasting thread.
- **(4) Notification:** With respect to bandages, the obligation to notify of any proposed change under AR.206(2), only relates to the addition or removal of bandages and not to the type of bandages to be worn.







#### **OTHER GEAR**

The Stewards may, at their discretion, forbid the use of any design type or manufacture of reins or bridles for use in races, trials or track work, provided that:

#### Reins

- (a) reins may not be made of leather;
- (b) buckled reins are not permitted;
- (c) reins must have rubber grips.

#### **Bridles**

- (a) be secured by buckles not by any other interlocking material;
- (b) Brow Band and Throat Strap to be attached



#### **EAR PLUGS**

- **(1) Approval for use:** Ear Plugs are approved for use for the purpose of AR. 206(1), subject to the conditions set out in this rule.
- **(2)** Only ear plugs of a type approved by the stewards are permitted to be used in a race/trial. Ear Plugs are not to be worn in conjunction with Ear Muffs
- **(3) Permission to use:** Prior to being permitted to wear ear plugs in a race, a horse must trial to the satisfaction of the stewards prior to acceptance time fitted with ear plugs.
- **(4)** When a horse is to race with ear plugs, they must not be removed throughout the race and are only to be removed on returning to the mounting yard.
- **(5)** Horses not wishing to race in ear plugs are still permitted to enter the mounting yard or parade to the barriers fitted with ear plugs, however they must be removed prior to the horse leaving the mounting yard or entering the barriers.



#### **BROW BAND**

- (1) Approval for use: Brow Bands are approved for use for the purposes of AR.206(1), subject to the conditions set out in this rule.
- **(2) Specifications:** The Brow Band when fitted must be of a reasonable thickness to allow adequate vision.
- **(3) Proper application:** The Brow Band must be stitched to the brow band of the bridle.
- **(4)** Brow Band may be worn in conjunction with other head gear.



#### **CORNELL COLLAR**

- (1) Approval for use: Cornell Collars are approved for use for the purposes of AR.206(1), subject to the conditions set out in this rule.
- (2) Permission to use: Application for permission to use a Cornell Collar in a race or official trial must be accompanied by a written submission from a registered Veterinary Surgeon which includes the following:
  - a) details of any relevant examination(s) of the horse in question;
  - explanation of why the use of the Cornell Collar is appropriate and justified in the circumstances;
  - c) declaration that appropriate instruction has been given to the trainer by the veterinarian as to the correct application of the Collar in accordance with the manufacturer's recommendations;
  - d) declaration that the horse has been observed during track work and/or trialling and that there were no untoward effects identified as a consequence of the collar's application.
- (3) Trial to satisfaction of the Stewards: Following receipt of the application referred to in paragraph (2), the horse must compete, wearing a Cornell Collar, in a trial of at least 800 metres to the satisfaction of a Steward. Subject to AR.206(3), permission may not be granted under this paragraph after acceptance time.
- **(4) Type of Cornell Collar to be used:** Unless otherwise approved by the Stewards, only Cornell Collars with the trade name "Vet-Aire" may be used in races, track work or trials.
- **(5) Veterinarian to inspect prior to racing:** Prior to racing, any horse that is fitted with a Cornell Collar must be inspected by a veterinary surgeon, to ensure that the collar is fitted in accordance with the manufacturer's instructions.
- (6) Cornell Collar must be used after approval:
  Once permission has been granted by the Stewards to
  use a Cornell Collar in a race, the horse must wear the
  device in all subsequent races, trials and track work



(light or slow work excepted) unless permission to discontinue its use has been granted by the Stewards.

- (7) Permission to discontinue use: Prior to permission being granted to discontinue the use of a Cornell Collar in future races, the trainer must provide a written submission to the Stewards outlining the reasons for the request prior to acceptance time. This should be accompanied by a supporting letter from the trainer's veterinarian outlining the reasons for removing the Collar.
- **(8) Jumping races:** Cornell Collars are not permitted for use in jumping races.



#### **BARRIER BLANKET**

- (1) Approval for use: For the purpose of AR.206(1), Barrier Blankets may be used at the barriers in races or trials, subject to the conditions set out in this rule.
- **(2) Specifications:** Barrier Blankets must have dual straps that attach to the barrier.
- (3) Permission to use: Prior to being permitted to use a Barrier Blanket in a race, a horse must perform to the satisfaction of a Starter, or person authorised by the Stewards, with a Barrier Blanket at a trial prior to acceptance time.




#### BLINDFOLD, STALLION CHAIN & DUALLY HEADCOLLAR

- (1) Approval for use: For the purpose of AR.206(1), Blindfolds, Stallion Chains and Dually Headcollars may be used at the barriers in races or trials, subject to the conditions set out in this rule.
- (2) Permission to use: Prior to being permitted to use a Blindfold, Stallion Chain or Dually Headcollars in a race, a horse must enter the barriers to the satisfaction of a Starter, or person authorised by the Stewards, with a Blindfold, Stallion Chain or Dually Headcollars prior to acceptance time.
- (3) Conditions of use: For safety reasons the Blindfold, Stallion Chain or Dually Headcollars will be fitted as late as possible and the rider will be required to dismount.



Blindfold



Stallion chain

#### **BARRIER EXTENSION**

(1) Approval for use: For the purpose of AR.206(1), Barrier extensions may be used at the barriers in races or trials.





Dually headcollar

#### **BITS**

- (1) Approval for use: The following five categories of bits are approved for the purposes of AR.206, subject to the conditions set out in this Rule:
  - (a) **Standard Bits**; all Dee bits and Egg butt snaffle bits and loose ring snaffles.
  - (b) Lugging Bits; Ring Bit, Crescendo, Controller, Regulator, Springsteen, Half Spoon, JR Lugging, Brad Lugging, AC Lugging, Straight mouth bits.
  - (c) **Norton Bits**; Norton Citation bit, Victor Race bit.
  - (d) Tongue Control Bits.
  - (e) Butterfly Bit.

- (2) Rubber bits: Any rubber bit used must show evidence that the bit is reinforced with steel through centre.
- **(3) Prohibited bits:** The following bits are expressly prohibited:
  - (a) All Apple mouth bits with jointed mouth piece;
  - (b) Snake bits;
  - (c) Aluminium bits;
  - (d) Basket bit;
  - (e) Pee Wee bit;
  - (f) Tomb Thumb bits in races and trials only.
  - (g) Running Gag bits in races and trials only.



**Racing Dee Bit** 



Racing Dee Bit with thin thin hollow mouth



Racing Dee Bit with rubber covered snaffle mouth



Racing Dee Bit with copper mouth



Racing Dee Bit with copper mouth



Racing Dee Bit with rubber covered snaffle mouth



Racing Dee Bit with thick hollow mouth



Racing Dee Bit with small Dee mouth



Racing Dee Bit with inside loops



Racing Dee Bit with slow twist mouth



**Shetland Loose Ring** 



Thin Mouth Ring Snaffle





**Thick Hollow Ring** 



Loose Ring Snaffle with rubber covered snaffle mouth



**Superfine Sweet Iron Snaffle** 



**Scrub Board Sweet Iron Snaffle** 



**Loose Ring Snaffle** 



**Lightweight Loose Ring Race Snaffle** 



**Heavy Mouth Ring** 



**Thick Hollow Ring** 



**Heavy Ring Sweet Iron Snaffle** 



Heavy Ring Snaffle with inlaid copper mouth



**Eggbutt Snaffle with french mouth** 



**Dr Bristol Eggbutt** 



**Loose Ring Eggbutt** 



Eggbutt Snafffle with copper & SS rollers



Slow Twist Eggbutt with flat rings



Loose Ring Eggbutt with copper mouth



**Eggbutt Snaffle** 



**Magenis Snaffle** 



Slow Twist Eggbutt with flat rings



Slow Twist Eggbutt with flat rings



**Dressage Eggbutt with french mouth** 



**Dressage Eggbutt Bradoon** 



Eggbutt Snaffle with thin copper mouth



Superfine Eggbutt Bradoon



Eggbutt Snaffle with thin solid mouth



Thick Hollow Eggbutt with round rings



Eggbutt Snaffle with thick solid mouth



Eggbutt Snaffle with hinged mouth



**Dee Bomber Blue** 



**Eggbutt Bomber Blue** 



Loose Ring Bomber Blue without rubber



Proper application: Bridle cheek strap must be attached to small ring.



DC Morgan Narrow Tongue Proper application: Bridle cheek strap must be attached to small ring.



**Dee Happy Tongue** 



**Eggbutt Happy Tongue** 



**Loose Ring Happy Tongue** 



**Dee Ported Barrel** 



**Eggbutt Ported Barrel** 



**Loose Ring Ported Barrel** 

## **LUGGING BITS**



Happy Mouth Loose Ring Snaffle with flexible mouth



Happy Mouth Ring Dexter (Please note these bits are to branded SOYO on the large ring to distinguish them from the barred Apple and White Jointed bits)



Happy Mouth Flat Ring Eggbutt with flexible mouth



Happy Mouth Racing Dee Bit with flexible mouth

# **LUGGING BITS**



Racing Dee Bit with soft rubber Mullen mouth, must be reinforced with steel through centre



Mullen Mouth Eggbutt with large flat ring mouth



Mullen Mouth Eggbutt with small round rings



Half Spoon Snaffle



Mullen Mouth Eggbutt with small round rings



**Controller Bit** 





Triabit



Lightweight Loose Ring Mullen Snaffle



Crescendo Bit



Regular Bit

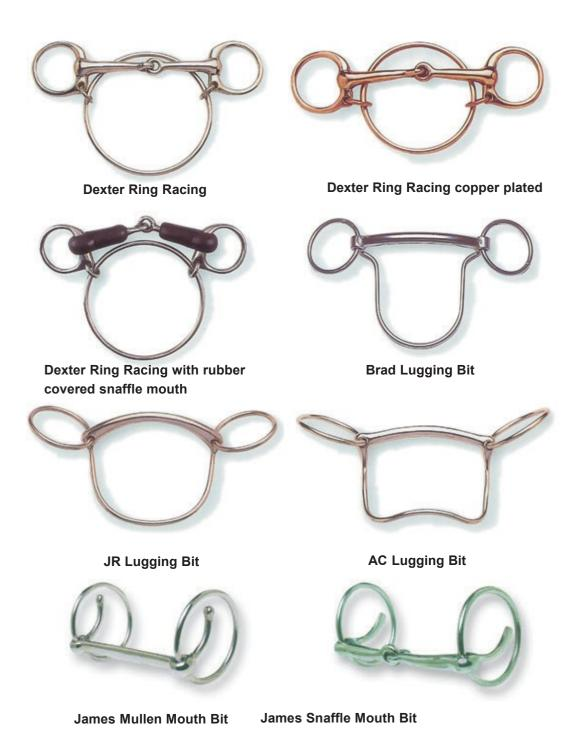


Springsteen Snaffle



Half Spoon Ring Dexter

# **LUGGING BITS**



### **BUTTERFLY BIT**



Butterfly Bit
Not to be worn in conjunction with Cheekers & Bubble Cheekers

### **TONGUE CONTROL BITS**



WTP Dee Snaffle Eggbutt with Tongue Control



WTP Loose Ring Snaffle with Tongue Control



WTP Dee Bit with Tongue Control



**Tongue Control Bit** 



**Dressage Eggbutt with tongue control** 

#### **NORTON BIT**



**Victor Racing Bit** 



**Norton Bit** 

# TONGUE CONTROL & LUGGING BITS



Dexter Ring Racing with tongue control




WTP Dexter Ring with Tongue Control

# APPROVED RACE PLATES

#### **UNDER THE PROVISIONS OF AR 107**

- (1) The trainer is at all times responsible for ensuring that horses with race engagements comply with the following requirements from the time when they arrive on course, except where the Stewards permit otherwise:
  - (a) plates and tips must be made of an approved material capable of being forged or moulded into shape;
  - (b) tips must cover at least one third of the perimeter of the hoof;
  - (c) except in the case of approved therapeutic plates approved by the Stewards which may weigh up to 170g, plates and tips must not exceed 150g in weight;
  - (d) plates and tips must be securely and properly fitted and must not protrude beyond the perimeter of the hoof;
  - (e) plates must be secured by a minimum of 5 nails and tips by a minimum of 3 nails;
  - (f) heads of nails must not protrude more than 2mm from the surface of a plate or tip;
  - (g) forged or rolled toe and side clips are permitted provided those clips have blunt, rounded edges and do not exceed 15mm in height and 20mm in width;
  - (h) steel inserts are permitted provided they are level with the surface of the plate;
  - (i) bar plates are permitted, provided that the entire plate including the bar is in one piece;
  - (j) a bar may be welded or riveted to the plate provided that the surface of the bar is level with that of the plate;
  - (k) heeled plates or caulks are not permitted in flat races;
  - (I) cutting plates, grippers or any other form of plates or tips which, in the opinion of the Stewards, may be dangerous, are not permitted;
  - (m) hoof pads must be of a material, design and weight approved by the Stewards.
- (2) A horse cannot start in a race unless it is fully shod with plates or tips that meet the requirements of this rule, except that in exceptional circumstances the Stewards may permit a horse to run barefooted or partly shod.
- (3) Prior to the acceptance time of any race a horse is entered in, a trainer must:
  - (a) obtain approval from the Stewards for the use of any synthetic hoof repair material, hoof pads or any non-standard, partial, modified and/or therapeutic racing plates or tips; and
  - (b) notify the Stewards of any change from tips to plates, or from plates to tips.
- (4) To ensure compliance with the requirements for plating set out in this rule, the Stewards may engage a person (including a farrier's supervisor) to inspect any horses presented for racing.
- (5) If a mishap with a plate or tip occurs during a race, that must be reported by the trainer to the Stewards immediately.

#### SHOES - Glue on Shoes & Race Plates




#### Glue on Shoes & Race Plates

A: Sigafoo with cloth fabric

B: Mustad Glue on Shoes and Plates tabs

All items need to be approved by stewards when being applied or removed

#### SHOES - Bar Plates & Tips



All items need to be approved by stewards when being applied or removed

# SHOES – Shock Shod Shoes / Concussion Plates / Erethane Protected Race Plates



Shock shod race plates, and urethane protected raceplates are laminated on the outside surface. Must be a design approved by stewards.



Concussion race plates are laminated on the hoof surface of the plate and include: leather, plastic, rubber, oakum, resin, Shock Tammer, white or colour bonded

#### SHOES - Hoof Pads

Shall be of a material, design and weight approved by the stewards.

All items need to be approved by stewards when being applied or removed



### SHOES - Approved Race Plates

