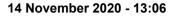


Race 1: SAGE PAINTING MAX LEES CLASSIC - 900m





Track Rating: Good 4, Weather: Fine, Rail Position: True Entire

	star eld ⁻		To Go es				800m 0:07.53 (0:07.53)	600m 0:18.40 (0:10.86)	400m 0:29.30 (0:10.89)	200m 0:40.15 (0:10.85)	Finish 0:51.77 (0:11.62)	Official Finish Time		
Ra	nk [·]	ТАВ	Horse	Barrier	Top Speed [km/h]	Fastest 200m							Last 600m	Distance Travelled [m]
-	1	13	SLIDERS	7	70.6	0:10.77	0:07.77 [2]	0:18.57 [3]	0:29.38 [2]	0:40.15 [1]	0:51.77 [1]	0:51.71	0:33.20	906.2
			Rachel King		600m	200m	(0:07.77)	(0:10.80)	(0:10.81)	(0:10.77)	(0:11.62)			
2	2	14	SNOWDROP	3	71.2	0:10.61	0:07.79 [3]	0:18.40 [1]	0:29.30 [1]	0:40.18 [2]	0:51.86 [2]	0:51.79	0:33.46	905.8
			Jason Collett		600m	600m	(0:07.79)	(0:10.61)	(0:10.90)	(0:10.88)	(0:11.68)			
:	3	12	PIPPA CHARLOTTE	2	71.0	0:10.57	0:07.89 [5]	0:18.46 [2]	0:29.40 [3]	0:40.27 [3]	0:51.84 [3]	0:51.79	0:33.38	901.1
			Tommy Berry		600m	600m	(0:07.89)	(0:10.57)	(0:10.94)	(0:10.87)	(0:11.57)			
4	1	1	BABY WONG	13	72.8	0:10.70	0:07.86 [4]	0:18.80 [6]	0:29.64 [5]	0:40.34 [4]	0:52.06 [4]	0:51.95	0:33.26	907.1
			Aaron Bullock		600m	200m	(0:07.86)	(0:10.94)	(0:10.84)	(0:10.70)	(0:11.72)			
ę	5	5	SUPER HOT	4	68.9	0:10.76	0:08.25 [9]	0:19.13 [8]	0:29.90 [7]	0:40.66 [6]	0:52.01 [5]	0:51.97	0:32.88	903.1
			Koby Jennings		600m	200m	(0:08.25)	(0:10.88)	(0:10.77)	(0:10.76)	(0:11.35)			
(6	8	COLLIER BAY	1	70.5	0:10.66	0:08.13 [7]	0:18.79 [5]	0:29.64 [4]	0:40.50 [5]	0:52.08 [6]	0:51.99	0:33.29	903.3
			Regan Bayliss		600m	600m	(0:08.13)	(0:10.66)	(0:10.85)	(0:10.86)	(0:11.58)			
7	7	7	CARARTIE	6	69.5	0:10.86	0:08.13 [6]	0:19.09 [7]	0:29.95 [8]	0:40.84 [8]	0:52.60 [7]	0:52.58	0:33.51	904.9
			Robbie Dolan		600m	400m	(0:08.13)	(0:10.96)	(0:10.86)	(0:10.89)	(0:11.76)			
8	3	11	ONE STEP AHEAD	8	75.8	0:10.91	0:07.53 [1]	0:18.77 [4]	0:29.68 [6]	0:40.77 [7]	0:52.71 [8]	0:52.61	0:33.94	905.7
			Amelia Denby		600m	400m	(0:07.53)	(0:11.24)	(0:10.91)	(0:11.09)	(0:11.94)			
9	9	4	SEETHING SEB	5	68.4	0:10.78	0:08.68 [11]	0:19.72 [11]	0:30.75 [11]	0:41.53 [9]	0:53.21 [9]	0:53.17	0:33.49	905.5
			Cejay Graham		200m	200m	(0:08.68)	(0:11.04)	(0:11.03)	(0:10.78)	(0:11.68)			
1	0	3	LANKS	9	68.8	0:11.09	0:08.38 [10]	0:19.47 [10]	0:30.66 [10]	0:41.77 [10]	0:54.23 [10]	0:54.15	0:34.76	905.2
			Jeff Penza		600m	600m	(0:08.38)	(0:11.09)	(0:11.19)	(0:11.11)	(0:12.46)			

Scratched: Conexy (2), Crystal's Legacy (9), Mezinjit (10)

Report Created: Sat 14 November 2020 18:11 GMT (Note: Timing is based on position data)

- [] Ranking at each section and finish
- -:--- No data available at this section

NA No data available

 TAB
 Saddle cloth number

DNF Did not finish

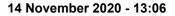
DNT Did not track

Page 1/30





Race 1: SAGE PAINTING MAX LEES CLASSIC - 900m





Track Rating: Good 4, Weather: Fine, Rail Position: True Entire

Fi	eld '	Time	Fo Go es Horse	Barrier	Top Speed [km/h]	Fastest 200m	800m 0:07.53 (0:07.53)	600m 0:18.40 (0:10.86)	400m 0:29.30 (0:10.89)	200m 0:40.15 (0:10.85)	Finish 0:51.77 (0:11.62)	Official Finish Time	Last 600m	Distance Travelled [m]
1	1	6	BIG GIFT	11	68.2	0:11.00	0:08.25 [8]	0:19.25 [9]	0:30.34 [9]	0:41.89 [11]	0:55.08 [11]	0:55.03	0:35.83	906.7
			Louise Day		600m	600m	(0:08.25)	(0:11.00)	(0:11.09)	(0:11.55)	(0:13.19)			

Scratched: Conexy (2), Crystal's Legacy (9), Mezinjit (10)

Report Created: Sat 14 November 2020 18:11 GMT (Note: Timing is based on position data)

- [1 Ranking at each section and finish
- No data available at this section -0----

No data available NA

TAB Saddle cloth number DNF Did not finish

DNT

Did not track



Page 2/30



Race 2: TAB HIGHWAY HANDICAP - 1300m

14 November 2020 - 13:41



Track Rating: Good 4, Weather: Fine, Rail Position: True Entire

	istar eld ⁻		To Go es				1200m 0:07.97 (0:07.97)	1000m 0:18.76 (0:10.78)	800m 0:30.24 (0:11.48)	600m 0:41.87 (0:11.63)	400m 0:53.57 (0:11.70)	200m 1:05.26 (0:11.68)		
Ra	ank '	TAB	Horse	Barrier	Top Speed [km/h]	Fastest 200m							Last 600m	Distance Travelled [m]
	1	12	KING'S TRUST	3	67.2	0:11.16	0:08.15 [6]	0:19.31 [7]	0:31.00 [8]	0:42.55 [8]	0:54.18 [9]	1:05.44 [3]	0:35.09	1310.0
			Tommy Berry		1000m	1000m	(0:08.15)	(0:11.16)	(0:11.69)	(0:11.55)	(0:11.63)	(0:11.26)		
:	2	6	NORTHERN KNIGHT	4	65.9	0:11.28	0:08.34 [10]	0:19.62 [10]	0:31.14 [9]	0:42.61 [9]	0:54.16 [8]	1:05.75 [6]	0:35.09	1305.8
			Tim Clark		1000m	1000m	(0:08.34)	(0:11.28)	(0:11.52)	(0:11.47)	(0:11.55)	(0:11.59)		
:	3	8	MONICA'S STAR	6	66.5	0:11.33	0:08.24 [8]	0:19.57 [9]	0:31.24 [11]	0:42.78 [10]	0:54.52 [11]	1:05.87 [8]	0:35.01	1309.6
			Louise Day		800m	1000m	(0:08.24)	(0:11.33)	(0:11.67)	(0:11.54)	(0:11.74)	(0:11.35)		
	4	15	CRACKERJACK KENNY	19	66.2	0:11.25	0:08.69 [15]	0:20.11 [15]	0:31.69 [14]	0:43.15 [14]	0:54.69 [15]	1:05.94 [9]	0:34.77	1313.1
			Brock Ryan		200m	200m	(0:08.69)	(0:11.42)	(0:11.58)	(0:11.46)	(0:11.54)	(0:11.25)		
	5	14	CECILIA	7	68.0	0:11.04	0:07.97 [1]	0:19.01 [4]	0:30.48 [4]	0:42.09 [2]	0:53.71 [2]	1:05.26 [1]	0:35.84	1305.4
			Luke Cumberland		1000m	1000m	(0:07.97)	(0:11.04)	(0:11.47)	(0:11.61)	(0:11.62)	(0:11.55)		
	6	7	THE SNOOPERSTAR	1	67.6	0:11.15	0:08.15 [5]	0:19.30 [6]	0:30.81 [6]	0:42.35 [6]	0:53.94 [4]	1:05.57 [4]	0:35.48	1304.6
			Sam Clipperton		1000m	1000m	(0:08.15)	(0:11.15)	(0:11.51)	(0:11.54)	(0:11.59)	(0:11.63)		
	7	18	NAPOLI	9	65.4	0:11.26	0:08.44 [12]	0:20.04 [14]	0:31.70 [15]	0:43.28 [15]	0:54.54 [12]	1:05.99 [10]	0:34.83	1305.2
			Robbie Dolan		1000m	400m	(0:08.44)	(0:11.60)	(0:11.66)	(0:11.58)	(0:11.26)	(0:11.45)		
1	8	5	STAR OF O'REILLY	10	66.0	0:11.36	0:08.41 [11]	0:19.88 [12]	0:31.42 [12]	0:42.89 [12]	0:54.26 [10]	1:05.62 [5]	0:35.25	1304.9
			Aaron Bullock		200m	200m	(0:08.41)	(0:11.47)	(0:11.54)	(0:11.47)	(0:11.37)	(0:11.36)		
1	9	2	LORD HERON	16	70.0	0:10.68	0:08.08 [3]	0:18.76 [1]	0:30.24 [1]	0:41.87 [1]	0:53.57 [1]	1:05.38 [2]	0:36.46	1307.1
			Cejay Graham		1000m	1000m	(0:08.08)	(0:10.68)	(0:11.48)	(0:11.63)	(0:11.70)	(0:11.81)		
1	0	9	BRAVE ENOUGH	17	66.5	0:11.46	0:08.46 [14]	0:19.92 [13]	0:31.44 [13]	0:43.00 [13]	0:54.69 [14]	1:06.16 [12]	0:35.27	1312.2
			Andrew Gibbons		1000m	1000m	(0:08.46)	(0:11.46)	(0:11.52)	(0:11.56)	(0:11.69)	(0:11.47)		

Scratched: Cock Match (3), Northern Lights (13), Ficsmm Dave (17), Free Rider (11)

Report Created: Sat 14 November 2020 18:11 GMT (Note: Timing is based on position data)

- [] Ranking at each section and finish
- -:--- No data available at this section

NA No data available

TABSaddle cloth number

DNF Did not finish

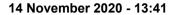
DNT Did not track

Page 3/30





Race 2: TAB HIGHWAY HANDICAP - 1300m





Track Rating: Good 4, Weather: Fine, Rail Position: True Entire

Dista Field		To Go es				1200m 0:07.97 (0:07.97)	1000m 0:18.76 (0:10.78)	800m 0:30.24 (0:11.48)	600m 0:41.87 (0:11.63)	400m 0:53.57 (0:11.70)	200m 1:05.26 (0:11.68)		
Rank	TAE	B Horse	Barrier	Top Speed [km/h]	Fastest 200m							Last 600m	Distance Travelled [m]
11	16	ANNIE'S STREET	8	68.3	0:10.97	0:08.16 [7]	0:19.13 [5]	0:30.74 [5]	0:42.29 [5]	0:53.97 [5]	1:05.77 [7]	0:36.24	1307.1
		Jake Pracey-Holmes		1000m	1000m	(0:08.16)	(0:10.97)	(0:11.61)	(0:11.55)	(0:11.68)	(0:11.80)		
12	19	FORBIDDEN PALACE	18	66.8	0:11.25	0:08.45 [13]	0:19.70 [11]	0:31.23 [10]	0:42.82 [11]	0:54.63 [13]	1:06.39 [14]	0:35.80	1312.9
		Robert Thompson		1000m	1000m	(0:08.45)	(0:11.25)	(0:11.53)	(0:11.59)	(0:11.81)	(0:11.76)		
13	10	WHAT THE FUSS	14	68.8	0:10.88	0:08.06 [2]	0:18.94 [2]	0:30.42 [2]	0:42.12 [4]	0:54.08 [6]	1:06.16 [11]	0:37.09	1313.0
		Reece Jones		800m	1000m	(0:08.06)	(0:10.88)	(0:11.48)	(0:11.70)	(0:11.96)	(0:12.08)		
14	4	SHOW ME THE HONEY	15	66.9	0:11.11	0:08.25 [9]	0:19.36 [8]	0:30.84 [7]	0:42.38 [7]	0:54.15 [7]	1:06.17 [13]	0:36.92	1311.3
		Kathy O'Hara		1000m	1000m	(0:08.25)	(0:11.11)	(0:11.48)	(0:11.54)	(0:11.77)	(0:12.02)		
15	1	YULONG KNIGHT	11	71.6	0:10.81	0:08.14 [4]	0:18.95 [3]	0:30.46 [3]	0:42.11 [3]	0:53.91 [3]	1:06.40 [15]	0:39.33	1313.5
		Thomas Stockdale		1000m	1000m	(0:08.14)	(0:10.81)	(0:11.51)	(0:11.65)	(0:11.80)	(0:12.49)		

Scratched: Cock Match (3), Northern Lights (13), Ficsmm Dave (17), Free Rider (11)

Report Created: Sat 14 November 2020 18:11 GMT (Note: Timing is based on position data)

- [] Ranking at each section and finish
- -:--- No data available at this section
- NA No data available

TABSaddle cloth numberDNFDid not finish





Race 2: TAB HIGHWAY HANDICAP - 1300m

14 November 2020 - 13:41



Track Rating: Good 4, Weather: Fine, Rail Position: True Entire

Fiel	d Tim	To Go es 3 Horse	Barrier	Top Speed [km/h]	Fastest 200m	Finish 1:17.64 (1:17.64)	Official Finish Time		Last 600m	Distance Travelled [m]
4	40	KING'S TRUST	2	67.2		4.47 04 [4]	4.47.50		0:35.09	1310.0
1	12	Tommy Berry	3	1000m	0:11.16 1000m	1:17.64 [1] (0:12.20)	1:17.56		0:35.09	1310.0
2	6	NORTHERN KNIGHT	4	65.9	0:11.28	1:17.70 [2]	1:17.61		0:35.09	1305.8
		Tim Clark		1000m	1000m	(0:11.95)				
3	8	MONICA'S STAR	6	66.5	0:11.33	1:17.79 [3]	1:17.76		0:35.01	1309.6
		Louise Day		800m	1000m	(0:11.92)				
4	15	CRACKERJACK KENNY	19	66.2	0:11.25	1:17.92 [4]	1:17.80		0:34.77	1313.1
		Brock Ryan		200m	200m	(0:11.98)				
5	14	CECILIA	7	68.0	0:11.04	1:17.93 [5]	1:17.83		0:35.84	1305.4
		Luke Cumberland		1000m	1000m	(0:12.67)				
6	7	THE SNOOPERSTAR	1	67.6	0:11.15	1:17.83 [6]	1:17.85		0:35.48	1304.6
		Sam Clipperton		1000m	1000m	(0:12.26)				
7	18	NAPOLI	9	65.4	0:11.26	1:18.11 [7]	1:18.05		0:34.83	1305.2
		Robbie Dolan		1000m	400m	(0:12.12)				
8	5	STAR OF O'REILLY	10	66.0	0:11.36	1:18.14 [8]	1:18.06		0:35.25	1304.9
		Aaron Bullock		200m	200m	(0:12.52)				
9	2	LORD HERON	16	70.0	0:10.68	1:18.33 [9]	1:18.19		0:36.46	1307.1
		Cejay Graham		1000m	1000m	(0:12.95)				
10	9	BRAVE ENOUGH	17	66.5	0:11.46	1:18.27 [10]	1:18.21		0:35.27	1312.2
		Andrew Gibbons		1000m	1000m	(0:12.11)				

Scratched: Cock Match (3), Northern Lights (13), Ficsmm Dave (17), Free Rider (11)

Report Created: Sat 14 November 2020 18:11 GMT (Note: Timing is based on position data)

- [] Ranking at each section and finish
- -:--- No data available at this section

NA No data available

DNF Did not finish **DNT** Did not track

Saddle cloth number

TAB

Page 5/30





Race 2: TAB HIGHWAY HANDICAP - 1300m

14 November 2020 - 13:41



Track Rating: Good 4, Weather: Fine, Rail Position: True Entire

Dista Field		Го Go es				Finish 1:17.64 (1:17.64)	Official Finish Time			
Rank	TAB	Horse	Barrier	Top Speed [km/h]	Fastest 200m				Last 600m	Distance Travelled [m]
11	16	ANNIE'S STREET	8	68.3	0:10.97	1:18.53 [11]	1:18.51		0:36.24	1307.1
		Jake Pracey-Holmes		1000m	1000m	(0:12.76)				
12	19	FORBIDDEN PALACE	18	66.8	0:11.25	1:18.62 [12]	1:18.55		0:35.80	1312.9
		Robert Thompson		1000m	1000m	(0:12.23)				
13	10	WHAT THE FUSS	14	68.8	0:10.88	1:19.21 [13]	1:19.10		0:37.09	1313.0
		Reece Jones		800m	1000m	(0:13.05)				
14	4	SHOW ME THE HONEY	15	66.9	0:11.11	1:19.30 [14]	1:19.25		0:36.92	1311.3
		Kathy O'Hara		1000m	1000m	(0:13.13)				
15	1	YULONG KNIGHT	11	71.6	0:10.81	1:21.44 [15]	1:21.14		0:39.33	1313.5
		Thomas Stockdale		1000m	1000m	(0:15.04)				

Scratched: Cock Match (3), Northern Lights (13), Ficsmm Dave (17), Free Rider (11)

Report Created: Sat 14 November 2020 18:11 GMT (Note: Timing is based on position data)

- [] Ranking at each section and finish
- -:--- No data available at this section

NA No data available

TABSaddle cloth numberDNFDid not finish

DNT Did not track

data processed by SWISS TIMING





Race 3: SENPOS POINT OF SALE BENCHMARK 88 HANDICAP - 1850m

14 November 2020 - 14:16



Track Rating: Good 4, Weather: Fine, Rail Position: True Entire

)ista ield		Го Go es				1600m 0:16.46 (0:16.46)	1400m 0:28.80 (0:12.33)	1200m 0:41.79 (0:12.99)	1000m 0:54.69 (0:12.89)	800m 1:07.78 (0:13.08)	600m 1:19.71 (0:11.93)	400m 1:30.94 (0:11.23)		
R	ank	TAB	Horse	Barrier	Top Speed [km/h]	Fastest 200m								Last 600m	Distance Travelled [m]
	1	4	LAURE ME IN	4	65.7	0:11.15	0:16.98 [5]	0:29.54 [5]	0:42.64 [5]	0:55.53 [5]	1:08.23 [5]	1:19.99 [4]	1:31.19 [4]	0:34.30	1861.6
			Jason Collett		200m	200m	(0:16.98)	(0:12.56)	(0:13.10)	(0:12.89)	(0:12.70)	(0:11.76)	(0:11.20)		
	2	6	FORTRESS COMMAND	1	65.4	0:11.15	0:16.89 [4]	0:29.47 [4]	0:42.53 [4]	0:55.47 [4]	1:08.25 [6]	1:20.11 [6]	1:31.26 [5]	0:34.17	1856.8
			Nash Rawiller		200m	400m	(0:16.89)	(0:12.58)	(0:13.06)	(0:12.94)	(0:12.78)	(0:11.86)	(0:11.15)		
	3	8	ACROSS DUBAI	7	67.9	0:10.92	0:17.16 [6]	0:29.71 [6]	0:42.83 [7]	0:55.74 [7]	1:08.48 [8]	1:20.38 [8]	1:31.30 [6]	0:34.13	1862.4
			Tommy Berry		400m	400m	(0:17.16)	(0:12.55)	(0:13.12)	(0:12.91)	(0:12.74)	(0:11.90)	(0:10.92)		
	4	3	OPACITY	8	67.0	0:11.21	0:17.22 [8]	0:29.85 [7]	0:42.93 [8]	0:55.83 [8]	1:08.45 [7]	1:20.31 [7]	1:31.52 [7]	0:34.41	1864.1
			Sam Clipperton		400m	400m	(0:17.22)	(0:12.63)	(0:13.08)	(0:12.90)	(0:12.62)	(0:11.86)	(0:11.21)		
	5	9	BOBBY DEE	5	65.4	0:11.23	0:16.46 [1]	0:28.80 [1]	0:41.79 [1]	0:54.69 [1]	1:07.78 [1]	1:19.71 [1]	1:30.94 [1]	0:35.14	1858.4
			Regan Bayliss		400m	400m	(0:16.46)	(0:12.34)	(0:12.99)	(0:12.90)	(0:13.09)	(0:11.93)	(0:11.23)		
	6	1	ΜΑΤΟΨΙ	11	67.7	0:10.98	0:17.46 [9]	0:30.10 [10]	0:43.23 [10]	0:56.10 [9]	1:08.74 [9]	1:20.59 [9]	1:31.57 [9]	0:34.33	1864.9
			Thomas Stockdale		200m	400m	(0:17.46)	(0:12.64)	(0:13.13)	(0:12.87)	(0:12.64)	(0:11.85)	(0:10.98)		
	7	2	MONGOLIAN WOLF	10	65.4	0:11.18	0:17.72 [10]	0:30.04 [9]	0:43.14 [9]	0:56.10 [10]	1:08.79 [10]	1:20.69 [10]	1:31.87 [10]	0:34.52	1856.6
			James McDonald		400m	400m	(0:17.72)	(0:12.32)	(0:13.10)	(0:12.96)	(0:12.69)	(0:11.90)	(0:11.18)		
	8	5	HOUSE OF CARTIER	9	64.9	0:11.44	0:17.18 [7]	0:29.87 [8]	0:42.80 [6]	0:55.58 [6]	1:08.21 [4]	1:20.11 [5]	1:31.55 [8]	0:35.16	1867.8
			Brenton Avdulla		400m	400m	(0:17.18)	(0:12.69)	(0:12.93)	(0:12.78)	(0:12.63)	(0:11.90)	(0:11.44)		
	9	10	TIME RAID	3	66.0	0:11.16	0:16.71 [3]	0:29.25 [3]	0:42.38 [3]	0:55.25 [3]	1:07.96 [2]	1:19.83 [3]	1:30.99 [3]	0:35.49	1863.3
			Tom Sherry		400m	400m	(0:16.71)	(0:12.54)	(0:13.13)	(0:12.87)	(0:12.71)	(0:11.87)	(0:11.16)		
	10	7	VADIYANN	6	65.5	0:11.23	0:16.57 [2]	0:28.93 [2]	0:42.00 [2]	0:54.99 [2]	1:07.96 [2]	1:19.75 [2]	1:30.98 [2]	0:35.69	1861.0
			Tim Clark		400m	400m	(0:16.57)	(0:12.36)	(0:13.07)	(0:12.99)	(0:12.97)	(0:11.79)	(0:11.23)		

Scratched: Spanish Point (11)

Report Created: Sat 14 November 2020 18:11 GMT (Note: Timing is based on position data)

- [] Ranking at each section and finish
- -:--- No data available at this section

NA No data available

TABSaddle cloth numberDNFDid not finish

DNT Did not track

data processed by **CANANCE**





Race 3: SENPOS POINT OF SALE BENCHMARK 88 HANDICAP - 1850m

14 November 2020 - 14:16



Track Rating: Good 4, Weather: Fine, Rail Position: True Entire

Dista Field		To Go es				200m 1:42.34 (1:42.34)	Finish 1:54.28 (0:11.94)	Official Finish Time		
Rank	TAE	B Horse	Barrier	Top Speed [km/h]	Fastest 200m				Last 600m	Distance Travelled [m]
1	4	LAURE ME IN	4	65.7	0:11.15	1:42.34 [1]	1:54.29 [1]	1:54.22	0:34.30	1861.6
		Jason Collett		200m	200m	(0:11.15)	(0:11.95)			
2	6	FORTRESS COMMAND	1	65.4	0:11.15	1:42.54 [5]	1:54.28 [2]	1:54.26	0:34.17	1856.8
		Nash Rawiller		200m	400m	(0:11.28)	(0:11.74)			
3	8	ACROSS DUBAI	7	67.9	0:10.92	1:42.53 [4]	1:54.51 [3]	1:54.41	0:34.13	1862.4
		Tommy Berry		400m	400m	(0:11.23)	(0:11.98)			
4	3	OPACITY	8	67.0	0:11.21	1:42.82 [8]	1:54.72 [4]	1:54.69	0:34.41	1864.1
		Sam Clipperton		400m	400m	(0:11.30)	(0:11.90)			
5	9	BOBBY DEE	5	65.4	0:11.23	1:42.40 [2]	1:54.85 [5]	1:54.80	0:35.14	1858.4
		Regan Bayliss		400m	400m	(0:11.46)	(0:12.45)			
6	1	MATOWI	11	67.7	0:10.98	1:42.80 [7]	1:54.92 [6]	1:54.84	0:34.33	1864.9
		Thomas Stockdale		200m	400m	(0:11.23)	(0:12.12)			
7	2	MONGOLIAN WOLF	10	65.4	0:11.18	1:43.17 [9]	1:55.21 [7]	1:55.14	0:34.52	1856.6
		James McDonald		400m	400m	(0:11.30)	(0:12.04)			
8	5	HOUSE OF CARTIER	9	64.9	0:11.44	1:43.44 [10]	1:55.27 [8]	1:55.19	0:35.16	1867.8
		Brenton Avdulla		400m	400m	(0:11.89)	(0:11.83)			
9	10	TIME RAID	3	66.0	0:11.16	1:42.46 [3]	1:55.32 [9]	1:55.24	0:35.49	1863.3
		Tom Sherry		400m	400m	(0:11.47)	(0:12.86)			
10	7	VADIYANN	6	65.5	0:11.23	1:42.63 [6]	1:55.44 [10]	1:55.43	0:35.69	1861.0
		Tim Clark		400m	400m	(0:11.65)	(0:12.81)			

Scratched: Spanish Point (11)

Report Created: Sat 14 November 2020 18:11 GMT (Note: Timing is based on position data)

- [] Ranking at each section and finish
- -:--- No data available at this section

NA No data available

TABSaddle cloth numberDNFDid not finish

DNT Did not track

Page 8/30





Newcastle NSW Professional Race 4: GUARDIAN SAFETY SOLUTIONS 3YO & 4YO BENCHMARK 72 HANDICAP - 1200m 14 November 2020 - 14:50



Track Rating: Good 4, Weather: Fine, Rail Position: True Entire

		nce [:] Time	Fo Go es				1000m 0:13.32 (0:13.32)	800m 0:24.47 (0:11.15)	600m 0:36.32 (0:11.84)	400m 0:47.73 (0:11.41)	200m 0:59.13 (0:11.39)	Finish 1:10.96 (0:11.83)	Official Finish Time		
Ra	nk	TAB	Horse	Barrier	Top Speed [km/h]	Fastest 200m								Last 600m	Distance Travelled [m]
-	1	10	BRING THE RANSOM	6	67.6	0:11.10	0:13.94 [7]	0:25.18 [7]	0:36.76 [7]	0:48.21 [7]	0:59.31 [5]	1:11.06 [1]	1:10.91	0:34.30	1209.7
			Tim Clark		200m	200m	(0:13.94)	(0:11.24)	(0:11.58)	(0:11.45)	(0:11.10)	(0:11.75)			
2	2	5	SURREAL STEP	8	67.9	0:11.12	0:13.59 [3]	0:24.71 [2]	0:36.34 [2]	0:47.82 [2]	0:59.15 [2]	1:11.00 [2]	1:10.95	0:34.66	1207.8
			James McDonald		800m	800m	(0:13.59)	(0:11.12)	(0:11.63)	(0:11.48)	(0:11.33)	(0:11.85)			
:	3	12	DEFERENCE	1	68.2	0:11.09	0:13.67 [5]	0:25.06 [6]	0:36.72 [6]	0:48.15 [6]	0:59.24 [4]	1:10.96 [3]	1:10.97	0:34.24	1204.5
			Tommy Berry		800m	200m	(0:13.67)	(0:11.39)	(0:11.66)	(0:11.43)	(0:11.09)	(0:11.72)			
4	1	3	PANDANO	13	66.8	0:11.26	0:13.39 [2]	0:24.84 [3]	0:36.48 [3]	0:47.97 [3]	0:59.23 [3]	1:11.00 [4]	1:10.98	0:34.52	1204.7
			Aaron Bullock		800m	200m	(0:13.39)	(0:11.45)	(0:11.64)	(0:11.49)	(0:11.26)	(0:11.77)			
ę	5	6	ST COVET'S SPIRIT	3	66.0	0:11.07	0:13.94 [8]	0:25.29 [9]	0:36.94 [10]	0:48.43 [9]	0:59.50 [8]	1:11.14 [5]	1:11.12	0:34.20	1204.2
			Jason Collett		200m	200m	(0:13.94)	(0:11.35)	(0:11.65)	(0:11.49)	(0:11.07)	(0:11.64)			
(6	11	LET IT POUR	14	71.3	0:11.15	0:13.32 [1]	0:24.47 [1]	0:36.32 [1]	0:47.73 [1]	0:59.13 [1]	1:11.33 [6]	1:11.17	0:35.01	1206.8
			Joshua Parr		800m	800m	(0:13.32)	(0:11.15)	(0:11.85)	(0:11.41)	(0:11.40)	(0:12.20)			
7	7	7	DARLEB	16	68.5	0:10.86	0:14.23 [11]	0:25.58 [11]	0:37.23 [12]	0:48.63 [13]	0:59.49 [7]	1:11.19 [7]	1:11.20	0:33.96	1203.4
			Nash Rawiller		200m	200m	(0:14.23)	(0:11.35)	(0:11.65)	(0:11.40)	(0:10.86)	(0:11.70)			
8	3	17	ISALUTE	5	67.0	0:11.22	0:14.17 [10]	0:25.43 [10]	0:36.91 [8]	0:48.37 [8]	0:59.59 [9]	1:11.32 [8]	1:11.32	0:34.41	1208.9
			Cejay Graham		800m	200m	(0:14.17)	(0:11.26)	(0:11.48)	(0:11.46)	(0:11.22)	(0:11.73)			
ę	9	1	SUPERIUM	10	67.4	0:11.13	0:14.39 [12]	0:25.77 [13]	0:37.25 [13]	0:48.63 [12]	0:59.76 [12]	1:11.43 [9]	1:11.36	0:34.18	1208.4
			Louise Day		200m	200m	(0:14.39)	(0:11.38)	(0:11.48)	(0:11.38)	(0:11.13)	(0:11.67)			
1	0	15	ANETHOLE	7	66.5	0:11.27	0:13.96 [9]	0:25.23 [8]	0:36.91 [9]	0:48.43 [10]	0:59.72 [11]	1:11.51 [10]	1:11.48	0:34.60	1211.4
			Reece Jones		800m	800m	(0:13.96)	(0:11.27)	(0:11.68)	(0:11.52)	(0:11.29)	(0:11.79)			

Scratched: Stolen Jade (14), Shadow Crush (4), Lord Olympus (8), Mo's Crown (2), Piping Roller (13)

Report Created: Sat 14 November 2020 18:11 GMT (Note: Timing is based on position data)

- [] Ranking at each section and finish
- -:--- No data available at this section

NA No data available

 TAB
 Saddle cloth number

DNF Did not finish

DNT Did not track

Page 9/30





Newcastle NSW Professional Race 4: GUARDIAN SAFETY SOLUTIONS 3YO & 4YO BENCHMARK 72 HANDICAP - 1200m 14 November 2020 - 14:50



Track Rating: Good 4, Weather: Fine, Rail Position: True Entire

	ance ' I Time	To Go es				1000m 0:13.32 (0:13.32)	800m 0:24.47 (0:11.15)	600m 0:36.32 (0:11.84)	400m 0:47.73 (0:11.41)	200m 0:59.13 (0:11.39)	Finish 1:10.96 (0:11.83)	Official Finish Time		
Rank	TAB	B Horse	Barrier	Top Speed [km/h]	Fastest 200m								Last 600m	Distance Travelled [m]
11	16	МОСАМВО	17	68.1	0:11.17	0:14.54 [13]	0:25.76 [12]	0:37.17 [11]	0:48.61 [11]	0:59.78 [13]	1:11.57 [11]	1:11.55	0:34.40	1210.3
		Rachel King		800m	200m	(0:14.54)	(0:11.22)	(0:11.41)	(0:11.44)	(0:11.17)	(0:11.79)			
12	18	MR POLAR	4	67.9	0:11.19	0:13.70 [6]	0:24.89 [4]	0:36.59 [5]	0:48.03 [4]	0:59.38 [6]	1:11.71 [12]	1:11.63	0:35.12	1207.0
		Brock Ryan		800m	800m	(0:13.70)	(0:11.19)	(0:11.70)	(0:11.44)	(0:11.35)	(0:12.33)			
13	9	CAFE ROYAL	11	67.4	0:11.30	0:13.61 [4]	0:24.91 [5]	0:36.55 [4]	0:48.04 [5]	0:59.69 [10]	1:12.18 [13]	1:12.12	0:35.63	1210.5
		Koby Jennings		800m	800m	(0:13.61)	(0:11.30)	(0:11.64)	(0:11.49)	(0:11.65)	(0:12.49)			

Scratched: Stolen Jade (14), Shadow Crush (4), Lord Olympus (8), Mo's Crown (2), Piping Roller (13)

Report Created: Sat 14 November 2020 18:11 GMT (Note: Timing is based on position data)

- [] Ranking at each section and finish
- -:--- No data available at this section

NA No data available

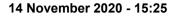
TABSaddle cloth numberDNFDid not finish







Race 5: HUNGERFORD HILL BENCHMARK 78 HANDICAP - 1600m





Track Rating: Good 4, Weather: Fine, Rail Position: True Entire

	istai ield		To Go es				1400m 0:13.72 (0:13.72)	1200m 0:25.05 (0:11.33)	1000m 0:37.16 (0:12.11)	800m 0:50.07 (0:12.90)	600m 1:02.68 (0:12.61)	400m 1:14.30 (0:11.62)	200m 1:25.71 (0:11.40)		
R	ank	TAB	Horse	Barrier	Top Speed [km/h]	Fastest 200m								Last 600m	Distance Travelled [m]
	1	13	SUPER	9	67.5	0:10.93	0:14.05 [7]	0:25.74 [7]	0:38.13 [7]	0:51.08 [7]	1:03.54 [7]	1:14.82 [7]	1:25.75 [4]	0:33.87	1609.0
			Tom Sherry		200m	200m	(0:14.05)	(0:11.69)	(0:12.39)	(0:12.95)	(0:12.46)	(0:11.28)	(0:10.93)		
	2	1	SPIRIT RIDGE	14	66.6	0:11.25	0:13.83 [4]	0:25.28 [4]	0:37.48 [4]	0:50.43 [4]	1:02.97 [4]	1:14.49 [3]	1:25.74 [3]	0:34.63	1608.9
			Joshua Parr		1200m	200m	(0:13.83)	(0:11.45)	(0:12.20)	(0:12.95)	(0:12.54)	(0:11.52)	(0:11.25)		
	3	4	ULUSABA	13	65.2	0:11.33	0:13.73 [2]	0:25.06 [2]	0:37.25 [2]	0:50.19 [2]	1:02.71 [2]	1:14.34 [2]	1:25.71 [1]	0:35.15	1607.8
			Tim Clark		1200m	1200m	(0:13.73)	(0:11.33)	(0:12.19)	(0:12.94)	(0:12.52)	(0:11.63)	(0:11.37)		
	4	9	PROSPECTUS	5	66.6	0:11.31	0:13.84 [5]	0:25.55 [5]	0:37.84 [5]	0:50.79 [5]	1:03.27 [5]	1:14.64 [5]	1:25.95 [6]	0:34.61	1607.3
			Tommy Berry		200m	200m	(0:13.84)	(0:11.71)	(0:12.29)	(0:12.95)	(0:12.48)	(0:11.37)	(0:11.31)		
	5	10	LISDOONVARNA	4	65.8	0:11.33	0:13.72 [1]	0:25.05 [1]	0:37.16 [1]	0:50.07 [1]	1:02.68 [1]	1:14.30 [1]	1:25.72 [2]	0:35.49	1608.5
			Cejay Graham		1200m	1200m	(0:13.72)	(0:11.33)	(0:12.11)	(0:12.91)	(0:12.61)	(0:11.62)	(0:11.42)		
	6	14	CALIFORNIA SALTO	2	65.0	0:11.26	0:13.94 [6]	0:25.59 [6]	0:37.90 [6]	0:50.83 [6]	1:03.30 [6]	1:14.73 [6]	1:25.99 [7]	0:34.68	1605.5
			Sam Clipperton		200m	200m	(0:13.94)	(0:11.65)	(0:12.31)	(0:12.93)	(0:12.47)	(0:11.43)	(0:11.26)		
	7	7	CHALMERS	7	65.6	0:11.39	0:13.76 [3]	0:25.26 [3]	0:37.47 [3]	0:50.38 [3]	1:02.93 [3]	1:14.56 [4]	1:25.95 [5]	0:35.09	1604.5
			Aaron Bullock		1200m	200m	(0:13.76)	(0:11.50)	(0:12.21)	(0:12.91)	(0:12.55)	(0:11.63)	(0:11.39)		
	8	6	OCCUPY	1	65.6	0:11.17	0:14.13 [8]	0:25.89 [8]	0:38.24 [8]	0:51.16 [8]	1:03.62 [8]	1:15.09 [8]	1:26.26 [8]	0:34.47	1605.1
			Nash Rawiller		200m	200m	(0:14.13)	(0:11.76)	(0:12.35)	(0:12.92)	(0:12.46)	(0:11.47)	(0:11.17)		
	9	15	GOT UNDERS	6	65.9	0:11.17	0:14.16 [9]	0:25.96 [9]	0:38.40 [9]	0:51.35 [9]	1:03.77 [9]	1:15.22 [10]	1:26.39 [10]	0:34.36	1609.2
			Brock Ryan		200m	200m	(0:14.16)	(0:11.80)	(0:12.44)	(0:12.95)	(0:12.42)	(0:11.45)	(0:11.17)		
	10	2	OAKFIELD MISSILE	12	67.1	0:10.87	0:14.87 [13]	0:26.62 [13]	0:38.99 [13]	0:51.75 [12]	1:04.13 [12]	1:15.62 [13]	1:26.49 [11]	0:33.95	1603.8
			Thomas Stockdale		200m	200m	(0:14.87)	(0:11.75)	(0:12.37)	(0:12.76)	(0:12.38)	(0:11.49)	(0:10.87)		

Scratched: On The White Turf (12), Betcha Flying (5)

Report Created: Sat 14 November 2020 18:11 GMT (Note: Timing is based on position data)

- [] Ranking at each section and finish
- -:--- No data available at this section

NA No data available

 TAB
 Saddle cloth number

DNF Did not finish

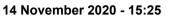
DNT Did not track

Page 11/30





Race 5: HUNGERFORD HILL BENCHMARK 78 HANDICAP - 1600m





Track Rating: Good 4, Weather: Fine, Rail Position: True Entire

Dista Field		To Go əs				1400m 0:13.72 (0:13.72)	1200m 0:25.05 (0:11.33)	1000m 0:37.16 (0:12.11)	800m 0:50.07 (0:12.90)	600m 1:02.68 (0:12.61)	400m 1:14.30 (0:11.62)	200m 1:25.71 (0:11.40)		
Rank	TAB	Horse	Barrier	Top Speed [km/h]	Fastest 200m								Last 600m	Distance Travelled [m]
11	16	SHADOW FLIGHT	11	67.7	0:11.09	0:14.67 [12]	0:26.42 [12]	0:38.93 [12]	0:51.87 [13]	1:04.24 [13]	1:15.62 [12]	1:26.71 [13]	0:33.90	1612.7
		Regan Bayliss		200m	200m	(0:14.67)	(0:11.75)	(0:12.51)	(0:12.94)	(0:12.37)	(0:11.38)	(0:11.09)		
12	11	PROLETARIAT	3	66.8	0:11.19	0:14.47 [11]	0:26.26 [11]	0:38.60 [10]	0:51.44 [10]	1:03.89 [10]	1:15.19 [9]	1:26.38 [9]	0:34.35	1606.1
		Louise Day		200m	200m	(0:14.47)	(0:11.79)	(0:12.34)	(0:12.84)	(0:12.45)	(0:11.30)	(0:11.19)		
13	8	GET THE IDEA	8	66.8	0:11.22	0:14.41 [10]	0:26.17 [10]	0:38.64 [11]	0:51.57 [11]	1:03.99 [11]	1:15.41 [11]	1:26.63 [12]	0:34.37	1609.5
		Koby Jennings		200m	200m	(0:14.41)	(0:11.76)	(0:12.47)	(0:12.93)	(0:12.42)	(0:11.42)	(0:11.22)		
14	3	BAANONE	16	67.1	0:11.00	0:15.07 [15]	0:26.90 [15]	0:39.34 [15]	0:52.08 [14]	1:04.35 [14]	1:15.81 [14]	1:26.81 [14]	0:34.21	1605.6
		Jason Collett		200m	200m	(0:15.07)	(0:11.83)	(0:12.44)	(0:12.74)	(0:12.27)	(0:11.46)	(0:11.00)		
15	17	COMMANDER BELL	15	66.0	0:11.13	0:14.87 [14]	0:26.65 [14]	0:39.19 [14]	0:52.12 [15]	1:04.44 [15]	1:15.94 [15]	1:27.07 [15]	0:34.35	1609.6
		Rachel King		200m	200m	(0:14.87)	(0:11.78)	(0:12.54)	(0:12.93)	(0:12.32)	(0:11.50)	(0:11.13)		

Scratched: On The White Turf (12), Betcha Flying (5)

Report Created: Sat 14 November 2020 18:11 GMT (Note: Timing is based on position data)

- [] Ranking at each section and finish
- -:--- No data available at this section

NA No data available

TABSaddle cloth numberDNFDid not finish

DNT Did not track



Page 12/30



Race 5: HUNGERFORD HILL BENCHMARK 78 HANDICAP - 1600m

14 November 2020 - 15:25



Track Rating: Good 4, Weather: Fine, Rail Position: True Entire

Field	l Tim					Finish 1:37.41 (1:37.41)	Official Finish Time			
Rank		3 Horse	Barrier	Top Speed [km/h]	Fastest 200m				Last 600m	Distance Travelled [m]
1	13	SUPER	9	67.5	0:10.93	1:37.41 [1]	1:37.34		0:33.87	1609.0
		Tom Sherry		200m	200m	(0:11.66)				
2	1	SPIRIT RIDGE	14	66.6	0:11.25	1:37.60 [2]	1:37.50		0:34.63	1608.9
		Joshua Parr		1200m	200m	(0:11.86)				
3	4	ULUSABA	13	65.2	0:11.33	1:37.86 [3]	1:37.79		0:35.15	1607.8
		Tim Clark		1200m	1200m	(0:12.15)				
4	9	PROSPECTUS	5	66.6	0:11.31	1:37.88 [4]	1:37.81		0:34.61	1607.3
		Tommy Berry		200m	200m	(0:11.93)				
5	10	LISDOONVARNA	4	65.8	0:11.33	1:38.17 [5]	1:37.84		0:35.49	1608.5
		Cejay Graham		1200m	1200m	(0:12.45)				
6	14	CALIFORNIA SALTO	2	65.0	0:11.26	1:37.98 [6]	1:37.94		0:34.68	1605.5
		Sam Clipperton		200m	200m	(0:11.99)				
7	7	CHALMERS	7	65.6	0:11.39	1:38.02 [7]	1:37.98		0:35.09	1604.5
		Aaron Bullock		1200m	200m	(0:12.07)				
8	6	OCCUPY	1	65.6	0:11.17	1:38.09 [8]	1:38.03		0:34.47	1605.1
		Nash Rawiller		200m	200m	(0:11.83)				
9	15	GOT UNDERS	6	65.9	0:11.17	1:38.13 [9]	1:38.03		0:34.36	1609.2
		Brock Ryan		200m	200m	(0:11.74)				
10	2	OAKFIELD MISSILE	12	67.1	0:10.87	1:38.08 [10]	1:38.04		0:33.95	1603.8
		Thomas Stockdale		200m	200m	(0:11.59)				

Scratched: On The White Turf (12), Betcha Flying (5)

Report Created: Sat 14 November 2020 18:11 GMT (Note: Timing is based on position data)

- [] Ranking at each section and finish
- -:--- No data available at this section

NA No data available

DNF Did not finish **DNT** Did not track

Saddle cloth number

TAB

Page 13/30





Race 5: HUNGERFORD HILL BENCHMARK 78 HANDICAP - 1600m

14 November 2020 - 15:25



Track Rating: Good 4, Weather: Fine, Rail Position: True Entire

Dista Field		To Go es				Finish 1:37.41 (1:37.41)	Official Finish Time			
Rank	TAE	3 Horse	Barrier	Top Speed [km/h]	Fastest 200m				Last 600m	Distance Travelled [m]
11	16	SHADOW FLIGHT	11	67.7	0:11.09	1:38.14 [11]	1:38.05		0:33.90	1612.7
		Regan Bayliss		200m	200m	(0:11.43)				
12	11	PROLETARIAT	3	66.8	0:11.19	1:38.24 [12]	1:38.16		0:34.35	1606.1
		Louise Day		200m	200m	(0:11.86)				
13	8	GET THE IDEA	8	66.8	0:11.22	1:38.36 [13]	1:38.29		0:34.37	1609.5
		Koby Jennings		200m	200m	(0:11.73)				
14	3	BAANONE	16	67.1	0:11.00	1:38.56 [14]	1:38.54		0:34.21	1605.6
		Jason Collett		200m	200m	(0:11.75)				
15	17	COMMANDER BELL	15	66.0	0:11.13	1:38.79 [15]	1:38.73		0:34.35	1609.6
		Rachel King		200m	200m	(0:11.72)				

Scratched: On The White Turf (12), Betcha Flying (5)

Report Created: Sat 14 November 2020 18:11 GMT (Note: Timing is based on position data)

- [1 Ranking at each section and finish
- No data available at this section -1----

No data available NA

TAB Saddle cloth number DNF

Did not finish

DNT Did not track



Page 14/30



Newcastle NSW Professional Race 6: NEW ZEALAND BLOODSTOCK NJC 3YO SPRING STAKES -1600m 14 November 2020 - 16:05



Track Rating: Good 4, Weather: Fine, Rail Position: True Entire

	istan eld 1		Го Go es				1400m 0:12.71 (0:12.71)	1200m 0:23.99 (0:11.28)	1000m 0:35.84 (0:11.84)	800m 0:48.02 (0:12.17)	600m 1:00.57 (0:12.55)	400m 1:12.49 (0:11.91)	200m 1:23.87 (0:11.38)		
Ra	ank 1	ТАВ	Horse	Barrier	Top Speed [km/h]	Fastest 200m								Last 600m	Distance Travelled [m]
	1	6	THE ELANORA	2	65.5	0:11.34	0:12.90 [-]	0:24.36 [-]	0:36.15 [-]	0:48.38 [-]	1:00.83 [-]	1:12.53 [-]	1:23.87 [-]	0:34.95	1603.9
			Tommy Berry		1200m	200m	(0:12.90)	(0:11.46)	(0:11.79)	(0:12.23)	(0:12.45)	(0:11.70)	(0:11.34)		
:	2	7	HIGH SUPREMACY	7	65.7	0:11.19	0:12.79 [-]	0:24.52 [-]	0:36.35 [-]	0:48.76 [-]	1:00.94 [-]	1:12.70 [-]	1:23.89 [-]	0:35.00	1607.6
			Nash Rawiller		1200m	200m	(0:12.79)	(0:11.73)	(0:11.83)	(0:12.41)	(0:12.18)	(0:11.76)	(0:11.19)		
:	3	2	ELLSBERG	1	66.7	0:11.10	0:12.90 [-]	0:24.00 [-]	0:35.84 [-]	0:48.02 [-]	1:00.57 [-]	1:12.49 [-]	1:24.15 [-]	0:35.69	1605.9
			Robbie Dolan		1200m	1200m	(0:12.90)	(0:11.10)	(0:11.84)	(0:12.18)	(0:12.55)	(0:11.92)	(0:11.66)		
	4	3	NAMAZU	10	65.3	0:11.45	0:13.61 [-]	0:25.20 [-]	0:37.01 [-]	0:49.21 [-]	1:01.44 [-]	1:13.23 [-]	1:24.68 [-]	0:34.98	1610.2
			James McDonald		200m	200m	(0:13.61)	(0:11.59)	(0:11.81)	(0:12.20)	(0:12.23)	(0:11.79)	(0:11.45)		
	5	11	RED STILETTO	12	Data was no		-:	-:	-(,	-(,	-:	-(,	-(,	-:	
			Regan Bayliss		tracked for	this horse									
	6	4	KUKERACHA	8	64.6	0:11.61	0:13.26 [-]	0:24.87 [-]	0:36.75 [-]	0:48.99 [-]	1:01.21 [-]	1:12.99 [-]	1:24.61 [-]	0:35.26	1609.3
			Tim Clark		400m	1200m	(0:13.26)	(0:11.61)	(0:11.88)	(0:12.24)	(0:12.22)	(0:11.78)	(0:11.62)		
	7	10	OBVIOUS STEP	5	65.1	0:11.57	0:13.43 [-]	0:25.08 [-]	0:36.88 [-]	0:49.13 [-]	1:01.29 [-]	1:12.86 [-]	1:24.43 [-]	0:35.23	1605.7
			Jason Collett		200m	400m	(0:13.43)	(0:11.65)	(0:11.80)	(0:12.25)	(0:12.16)	(0:11.57)	(0:11.57)		
;	8	12	LEEWARD	4	65.2	0:11.56	0:13.20 [-]	0:24.76 [-]	0:36.58 [-]	0:48.82 [-]	1:01.19 [-]	1:12.89 [-]	1:24.48 [-]	0:35.48	1605.3
			Sam Clipperton		1200m	1200m	(0:13.20)	(0:11.56)	(0:11.82)	(0:12.24)	(0:12.37)	(0:11.70)	(0:11.59)		
	9	5	SHADDY	9	65.8	0:11.28	0:12.71 [-]	0:23.99 [-]	0:36.02 [-]	0:48.49 [-]	1:00.99 [-]	1:13.02 [-]	1:24.89 [-]	0:36.58	1609.6
			Aaron Bullock		1200m	1200m	(0:12.71)	(0:11.28)	(0:12.03)	(0:12.47)	(0:12.50)	(0:12.03)	(0:11.87)		
1	0	9	PERFECT RADIANCE	6	66.0	0:11.31	0:12.75 [-]	0:24.06 [-]	0:35.86 [-]	0:48.06 [-]	1:00.73 [-]	1:12.61 [-]	1:24.55 [-]	0:37.15	1608.2
			Brenton Avdulla		1200m	1200m	(0:12.75)	(0:11.31)	(0:11.80)	(0:12.20)	(0:12.67)	(0:11.88)	(0:11.94)		

Report Created: Sat 14 November 2020 18:11 GMT (Note: Timing is based on position data)

- [] Ranking at each section and finish
- -:--- No data available at this section

NA No data available

TAB Saddle cloth number

DNF Did not finish

DNT Did not track

data processed by SWISS TIMING



Page 15/30



Newcastle NSW Professional Race 6: NEW ZEALAND BLOODSTOCK NJC 3YO SPRING STAKES -1600m 14 November 2020 - 16:05



Track Rating: Good 4, Weather: Fine, Rail Position: True Entire

Field	Time	To Go es Horse	Barrier	Top Speed	Fastest	1400m 0:12.71 (0:12.71)	1200m 0:23.99 (0:11.28)	1000m 0:35.84 (0:11.84)	800m 0:48.02 (0:12.17)	600m 1:00.57 (0:12.55)	400m 1:12.49 (0:11.91)	200m 1:23.87 (0:11.38)	Last 600m	Distance
				[km/h]	200m									Travelled [m]
11	8	LUMINOSO	11	64.3	0:11.60	0:13.92 [-]	0:25.52 [-]	0:37.28 [-]	0:49.42 [-]	1:01.70 [-]	1:13.44 [-]	1:25.14 [-]	0:36.17	1611.9
		Cejay Graham		1200m	1200m	(0:13.92)	(0:11.60)	(0:11.76)	(0:12.14)	(0:12.28)	(0:11.74)	(0:11.70)		
12	1	REAL PEACE	3	66.2	0:11.25	0:12.81 [-]	0:24.06 [-]	0:35.90 [-]	0:48.27 [-]	1:00.79 [-]	1:12.78 [-]	1:24.97 [-]	0:37.48	1610.5
		Tom Sherry		1200m	1200m	(0:12.81)	(0:11.25)	(0:11.84)	(0:12.37)	(0:12.52)	(0:11.99)	(0:12.19)		

Report Created: Sat 14 November 2020 18:11 GMT (Note: Timing is based on position data)

- [1 Ranking at each section and finish

No data available at this section -)--,--,

No data available NA

TAB Saddle cloth number DNF

Did not finish





Newcastle NSW Professional Race 6: NEW ZEALAND BLOODSTOCK NJC 3YO SPRING STAKES -1600m

14 November 2020 - 16:05



Track Rating: Good 4, Weather: Fine, Rail Position: True Entire

Dista Field		To Go es				Finish 1:35.78 (1:35.78)	Official Finish Time		
Rank	TAE	B Horse	Barrier	Top Speed [km/h]	Fastest 200m			Last 600	n Distance Travelled [m]
1	6	THE ELANORA	2	65.5	0:11.34	1:35.78 [1]	1:35.73	0:34.95	1603.9
		Tommy Berry		1200m	200m	(0:11.91)			
2	7	HIGH SUPREMACY	7	65.7	0:11.19	1:35.94 [2]	1:35.83	0:35.00	1607.6
		Nash Rawiller		1200m	200m	(0:12.05)			
3	2	ELLSBERG	1	66.7	0:11.10	1:36.26 [3]	1:36.23	0:35.69	1605.9
		Robbie Dolan		1200m	1200m	(0:12.11)			
4	3	NAMAZU	10	65.3	0:11.45	1:36.42 [4]	1:36.34	0:34.98	1610.2
		James McDonald		200m	200m	(0:11.74)			
5	11	RED STILETTO	12	Data was no		-(,	1:36.36		
		Regan Bayliss		tracked for	this horse				
6	4	KUKERACHA	8	64.6	0:11.61	1:36.47 [6]	1:36.38	0:35.26	1609.3
		Tim Clark		400m	1200m	(0:11.86)			
7	10	OBVIOUS STEP	5	65.1	0:11.57	1:36.52 [7]	1:36.50	0:35.23	1605.7
		Jason Collett		200m	400m	(0:12.09)			
8	12	LEEWARD	4	65.2	0:11.56	1:36.67 [8]	1:36.62	0:35.48	1605.3
		Sam Clipperton		1200m	1200m	(0:12.19)			
9	5	SHADDY	9	65.8	0:11.28	1:37.57 [9]	1:37.49	0:36.58	1609.6
		Aaron Bullock		1200m	1200m	(0:12.68)			
10	9	PERFECT RADIANCE	6	66.0	0:11.31	1:37.88 [10]	1:37.76	0:37.15	1608.2
		Brenton Avdulla		1200m	1200m	(0:13.33)			

Report Created: Sat 14 November 2020 18:11 GMT (Note: Timing is based on position data)

- [] Ranking at each section and finish
- -:--.-- No data available at this section
- NA No data available

- TABSaddle cloth numberDNFDid not finish
- **DNT** Did not track





Newcastle NSW Professional Race 6: NEW ZEALAND BLOODSTOCK NJC 3YO SPRING STAKES -1600m 14 November 2020 - 16:05



Track Rating: Good 4, Weather: Fine, Rail Position: True Entire

F	ield	Time					Finish 1:35.78 (1:35.78)	Official Finish Time			
R	ank	TAB	B Horse	Barrier	Top Speed [km/h]	Fastest 200m				Last 600m	Distance Travelled [m]
	11	8	LUMINOSO	11	64.3	0:11.60	1:37.87 [11]	1:37.80		0:36.17	1611.9
			Cejay Graham		1200m	1200m	(0:12.73)				
	12	1	REAL PEACE	3	66.2	0:11.25	1:38.27 [12]	1:38.21		0:37.48	1610.5
			Tom Sherry		1200m	1200m	(0:13.30)				

Report Created: Sat 14 November 2020 18:11 GMT (Note: Timing is based on position data)

- [] Ranking at each section and finish
- -:--- No data available at this section

NA No data available

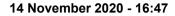
 TAB
 Saddle cloth number

- DNF Did not finish
- DNT Did not track





Race 7: THE TAB HUNTER - 1300m





Track Rating: Good 4, Weather: Fine, Rail Position: True Entire

	tanc Id Tii	e To Go nes				1200m 0:07.96 (0:07.96)	1000m 0:19.11 (0:11.15)	800m 0:30.83 (0:11.71)	600m 0:43.09 (0:12.26)	400m 0:54.44 (0:11.34)	200m 1:05.37 (0:10.93)		
Ran	k TA	B Horse	Barrier	Top Speed [km/h]	Fastest 200m							Last 600m	Distance Travelled [m]
1	e	SWEET DEAL	6	68.7	0:10.68	0:08.16 [5]	0:19.59 [7]	0:31.40 [7]	0:43.64 [7]	0:54.90 [6]	1:05.58 [2]	0:33.24	1306.3
		Nash Rawiller		200m	200m	(0:08.16)	(0:11.43)	(0:11.81)	(0:12.24)	(0:11.26)	(0:10.68)		
2	4	SPECIAL REWARD	4	67.3	0:10.93	0:08.07 [2]	0:19.18 [2]	0:30.83 [1]	0:43.09 [1]	0:54.44 [2]	1:05.37 [1]	0:33.94	1303.8
		Aaron Bullock		1000m	200m	(0:08.07)	(0:11.11)	(0:11.65)	(0:12.26)	(0:11.35)	(0:10.93)		
3	1	5 ASIAGO	16	68.6	0:10.69	0:08.27 [8]	0:19.86 [8]	0:31.63 [8]	0:43.74 [8]	0:55.10 [8]	1:05.79 [4]	0:33.52	1310.9
		Kathy O'Hara		200m	200m	(0:08.27)	(0:11.59)	(0:11.77)	(0:12.11)	(0:11.36)	(0:10.69)		
4	5	TACTICAL ADVANTAGE	5	69.3	0:10.69	0:08.45 [9]	0:20.15 [10]	0:31.76 [9]	0:43.87 [9]	0:55.12 [9]	1:05.81 [6]	0:33.49	1305.5
		Andrew Gibbons		200m	200m	(0:08.45)	(0:11.70)	(0:11.61)	(0:12.11)	(0:11.25)	(0:10.69)		
5	1	4 EVALINA	7	68.7	0:10.66	0:08.66 [11]	0:20.55 [13]	0:32.25 [14]	0:44.19 [14]	0:55.49 [12]	1:06.15 [11]	0:33.32	1303.7
		Robbie Dolan		200m	200m	(0:08.66)	(0:11.89)	(0:11.70)	(0:11.94)	(0:11.30)	(0:10.66)		
6	2	GAULOIS	10	66.7	0:11.08	0:08.11 [4]	0:19.31 [3]	0:31.09 [3]	0:43.24 [3]	0:54.72 [3]	1:05.80 [5]	0:34.34	1308.1
		Joshua Parr		1000m	200m	(0:08.11)	(0:11.20)	(0:11.78)	(0:12.15)	(0:11.48)	(0:11.08)		
7	8	FIESTA	18	70.9	0:10.74	0:08.85 [14]	0:20.63 [14]	0:32.22 [13]	0:44.11 [12]	0:55.31 [10]	1:06.05 [9]	0:33.64	1307.9
		Brenton Avdulla		200m	200m	(0:08.85)	(0:11.78)	(0:11.59)	(0:11.89)	(0:11.20)	(0:10.74)		
8	3	RANIER	8	66.4	0:11.14	0:08.20 [7]	0:19.59 [6]	0:31.36 [6]	0:43.49 [6]	0:54.97 [7]	1:06.11 [10]	0:34.18	1309.6
		Jason Collett		200m	200m	(0:08.20)	(0:11.39)	(0:11.77)	(0:12.13)	(0:11.48)	(0:11.14)		
9	1	TRUMBULL	13	68.7	0:10.84	0:08.72 [13]	0:20.28 [11]	0:31.85 [11]	0:43.97 [11]	0:55.34 [11]	1:06.18 [12]	0:33.89	1313.4
		Tommy Berry		200m	200m	(0:08.72)	(0:11.56)	(0:11.57)	(0:12.12)	(0:11.37)	(0:10.84)		
10	1	0 CUBA	17	66.9	0:11.15	0:07.96 [1]	0:19.11 [1]	0:30.97 [2]	0:43.18 [2]	0:54.44 [1]	1:05.64 [3]	0:34.82	1306.8
		Rachel King		1000m	1000m	(0:07.96)	(0:11.15)	(0:11.86)	(0:12.21)	(0:11.26)	(0:11.20)		

Scratched: Glenall (17), Inanup (18), Royal Celebration (19), Sambro (16)

Report Created: Sat 14 November 2020 18:11 GMT (Note: Timing is based on position data)

- [] Ranking at each section and finish
- -:--- No data available at this section

NA No data available

TABSaddle cloth numberDNFDid not finish

Did fiot fillisi

DNT Did not track

Page 19/30





Race 7: THE TAB HUNTER - 1300m





Track Rating: Good 4, Weather: Fine, Rail Position: True Entire

	ance I Tim	To Go es				1200m 0:07.96 (0:07.96)	1000m 0:19.11 (0:11.15)	800m 0:30.83 (0:11.71)	600m 0:43.09 (0:12.26)	400m 0:54.44 (0:11.34)	200m 1:05.37 (0:10.93)		
Rank		B Horse	Barrier	Top Speed [km/h]	Fastest 200m							Last 600m	Distance Travelled [m]
11	12	BRAVE SONG	14	68.6	0:10.79	0:08.96 [15]	0:20.77 [15]	0:32.47 [15]	0:44.35 [15]	0:55.71 [15]	1:06.50 [13]	0:33.72	1308.1
		Regan Bayliss		200m	200m	(0:08.96)	(0:11.81)	(0:11.70)	(0:11.88)	(0:11.36)	(0:10.79)		
12	11	SIGNORE FOX	1	67.0	0:11.07	0:08.18 [6]	0:19.46 [5]	0:31.12 [4]	0:43.38 [4]	0:54.74 [4]	1:05.81 [7]	0:34.74	1305.0
		Jeff Penza		200m	200m	(0:08.18)	(0:11.28)	(0:11.66)	(0:12.26)	(0:11.36)	(0:11.07)		
13	7	CHIEF IRONSIDE	9	66.6	0:11.15	0:08.10 [3]	0:19.35 [4]	0:31.17 [5]	0:43.45 [5]	0:54.85 [5]	1:06.00 [8]	0:34.88	1307.7
		James McDonald		200m	200m	(0:08.10)	(0:11.25)	(0:11.82)	(0:12.28)	(0:11.40)	(0:11.15)		
14	13	EL DORADO DREAMING	12	67.3	0:11.04	0:08.67 [12]	0:20.42 [12]	0:32.11 [12]	0:44.14 [13]	0:55.60 [14]	1:06.64 [14]	0:34.84	1310.6
		Tim Clark		200m	200m	(0:08.67)	(0:11.75)	(0:11.69)	(0:12.03)	(0:11.46)	(0:11.04)		
15	9	REDOUBLE	15	64.6	0:11.62	0:08.48 [10]	0:20.12 [9]	0:31.80 [10]	0:43.95 [10]	0:55.57 [13]	1:07.27 [15]	0:36.69	1307.4
		Tom Sherry		1000m	400m	(0:08.48)	(0:11.64)	(0:11.68)	(0:12.15)	(0:11.62)	(0:11.70)		

Scratched: Glenall (17), Inanup (18), Royal Celebration (19), Sambro (16)

Report Created: Sat 14 November 2020 18:11 GMT (Note: Timing is based on position data)

- [] Ranking at each section and finish
- -:--- No data available at this section

NA No data available

TABSaddle cloth numberDNFDid not finish

DNT Did not track



SWISS TIMING

data processed by



Race 7: THE TAB HUNTER - 1300m

14 November 2020 - 16:47



Track Rating: Good 4, Weather: Fine, Rail Position: True Entire

	ance I Tim	To Go es				Finish 1:16.88 (1:16.88)	Official Finish Time			
Rank		3 Horse	Barrier	Top Speed [km/h]	Fastest 200m				Last 600m	Distance Travelled [m]
1	6	SWEET DEAL	6	68.7	0:10.68	1:16.88 [1]	1:16.83		0:33.24	1306.3
		Nash Rawiller		200m	200m	(0:11.30)				
2	4	SPECIAL REWARD	4	67.3	0:10.93	1:17.03 [2]	1:17.01		0:33.94	1303.8
		Aaron Bullock		1000m	200m	(0:11.66)				
3	15	ASIAGO	16	68.6	0:10.69	1:17.26 [3]	1:17.18		0:33.52	1310.9
		Kathy O'Hara		200m	200m	(0:11.47)				
4	5	TACTICAL ADVANTAGE	5	69.3	0:10.69	1:17.36 [4]	1:17.29		0:33.49	1305.5
		Andrew Gibbons		200m	200m	(0:11.55)				
5	14	EVALINA	7	68.7	0:10.66	1:17.51 [5]	1:17.51		0:33.32	1303.7
		Robbie Dolan		200m	200m	(0:11.36)				
6	2	GAULOIS	10	66.7	0:11.08	1:17.58 [6]	1:17.57		0:34.34	1308.1
		Joshua Parr		1000m	200m	(0:11.78)				
7	8	FIESTA	18	70.9	0:10.74	1:17.75 [7]	1:17.66		0:33.64	1307.9
		Brenton Avdulla		200m	200m	(0:11.70)				
8	3	RANIER	8	66.4	0:11.14	1:17.67 [8]	1:17.66		0:34.18	1309.6
		Jason Collett		200m	200m	(0:11.56)				
9	1	TRUMBULL	13	68.7	0:10.84	1:17.86 [9]	1:17.79		0:33.89	1313.4
		Tommy Berry		200m	200m	(0:11.68)				
10	10	CUBA	17	66.9	0:11.15	1:18.00 [10]	1:17.97		0:34.82	1306.8
		Rachel King		1000m	1000m	(0:12.36)				

Scratched: Glenall (17), Inanup (18), Royal Celebration (19), Sambro (16)

Report Created: Sat 14 November 2020 18:11 GMT (Note: Timing is based on position data)

- [] Ranking at each section and finish
- -:--- No data available at this section

NA No data available

DNF Did not finish **DNT** Did not track

Saddle cloth number

TAB

Page 21/30





Race 7: THE TAB HUNTER - 1300m

14 November 2020 - 16:47



Track Rating: Good 4, Weather: Fine, Rail Position: True Entire

Dista Field		To Go es				Finish 1:16.88 (1:16.88)	Official Finish Time			
Rank	TAB	Horse	Barrier	Top Speed [km/h]	Fastest 200m				Last 600m	Distance Travelled [m]
11	12	BRAVE SONG	14	68.6	0:10.79	1:18.07 [11]	1:18.02		0:33.72	1308.1
		Regan Bayliss		200m	200m	(0:11.57)				
12	11	SIGNORE FOX	1	67.0	0:11.07	1:18.12 [12]	1:18.05		0:34.74	1305.0
		Jeff Penza		200m	200m	(0:12.31)				
13	7	CHIEF IRONSIDE	9	66.6	0:11.15	1:18.33 [13]	1:18.32		0:34.88	1307.7
		James McDonald		200m	200m	(0:12.33)				
14	13	EL DORADO DREAMING	12	67.3	0:11.04	1:18.98 [14]	1:18.93		0:34.84	1310.6
		Tim Clark		200m	200m	(0:12.34)				
15	9	REDOUBLE	15	64.6	0:11.62	1:20.64 [15]	1:20.56		0:36.69	1307.4
		Tom Sherry		1000m	400m	(0:13.37)				

Scratched: Glenall (17), Inanup (18), Royal Celebration (19), Sambro (16)

Report Created: Sat 14 November 2020 18:11 GMT (Note: Timing is based on position data)

- [] Ranking at each section and finish
- -:--- No data available at this section

NA No data available

TABSaddle cloth numberDNFDid not finish

DNT Did not track



data processed by



SWISS TIMING



Race 8: BASS FLOOR F&M BENCHMARK 78 HANDICAP - 1400m

14 November 2020 - 17:28



Track Rating: Good 3, Weather: Fine, Rail Position: True Entire

	stanc eld Ti		Го Go es				1200m 0:13.22 (0:13.22)	1000m 0:24.25 (0:11.02)	800m 0:35.70 (0:11.45)	600m 0:48.00 (0:12.29)	400m 0:59.99 (0:11.99)	200m 1:11.41 (0:11.41)		
Ra	nk T	AB	Horse	Barrier	Top Speed [km/h]	Fastest 200m							Last 600m	Distance Travelled [m]
1		5	GREAT NEWS	13	67.9	0:11.15	0:13.27 [2]	0:24.42 [3]	0:36.14 [3]	0:48.33 [3]	1:00.11 [3]	1:11.43 [2]	0:35.07	1408.8
			Brenton Avdulla		1000m	1000m	(0:13.27)	(0:11.15)	(0:11.72)	(0:12.19)	(0:11.78)	(0:11.32)		
2		1	ENCHANTED HEART	1	65.8	0:11.19	0:13.46 [5]	0:24.79 [5]	0:36.49 [5]	0:48.43 [5]	1:00.22 [5]	1:11.41 [1]	0:34.99	1405.1
			Nash Rawiller		1000m	200m	(0:13.46)	(0:11.33)	(0:11.70)	(0:11.94)	(0:11.79)	(0:11.19)		
3		3	MISS EINSTEIN	11	66.1	0:11.26	0:14.11 [13]	0:25.43 [11]	0:37.18 [13]	0:49.05 [13]	1:00.62 [10]	1:11.88 [5]	0:34.68	1405.1
			Jason Collett		200m	200m	(0:14.11)	(0:11.32)	(0:11.75)	(0:11.87)	(0:11.57)	(0:11.26)		
4	. 1	10	DOMED	3	65.4	0:11.30	0:13.86 [9]	0:25.16 [8]	0:36.92 [10]	0:48.81 [9]	1:00.48 [7]	1:11.91 [6]	0:35.08	1404.7
			Sam Clipperton		1000m	1000m	(0:13.86)	(0:11.30)	(0:11.76)	(0:11.89)	(0:11.67)	(0:11.43)		
5		8	JOIGNY	12	64.7	0:11.34	0:14.09 [12]	0:25.43 [12]	0:37.15 [11]	0:48.98 [12]	1:00.58 [9]	1:12.03 [9]	0:35.01	1407.5
			Aaron Bullock		1000m	1000m	(0:14.09)	(0:11.34)	(0:11.72)	(0:11.83)	(0:11.60)	(0:11.45)		
6	1	11	SAAS FEE	4	65.9	0:11.33	0:13.58 [6]	0:24.91 [7]	0:36.70 [7]	0:48.59 [6]	1:00.36 [6]	1:11.94 [7]	0:35.46	1408.4
			James Innes Jnr		1000m	1000m	(0:13.58)	(0:11.33)	(0:11.79)	(0:11.89)	(0:11.77)	(0:11.58)		
7		4	WILLOWHEART	15	67.9	0:10.93	0:13.32 [3]	0:24.25 [1]	0:35.70 [1]	0:48.00 [1]	0:59.99 [1]	1:11.64 [3]	0:36.35	1406.9
			James McDonald		1000m	1000m	(0:13.32)	(0:10.93)	(0:11.45)	(0:12.30)	(0:11.99)	(0:11.65)		
8	1	12	BRIGHT RUBICK	14	64.3	0:11.55	0:13.87 [11]	0:25.56 [13]	0:37.16 [12]	0:48.98 [11]	1:00.87 [13]	1:12.42 [13]	0:35.58	1412.0
			Robbie Dolan		200m	200m	(0:13.87)	(0:11.69)	(0:11.60)	(0:11.82)	(0:11.89)	(0:11.55)		
9		9	ALMERHERI	7	65.7	0:11.30	0:13.87 [10]	0:25.17 [9]	0:36.90 [9]	0:48.81 [8]	1:00.69 [12]	1:12.30 [12]	0:35.84	1409.2
			Rachel King		1000m	1000m	(0:13.87)	(0:11.30)	(0:11.73)	(0:11.91)	(0:11.88)	(0:11.61)		
10) 1	15	JUST FIELD	9	65.3	0:11.38	0:13.84 [8]	0:25.24 [10]	0:36.90 [8]	0:48.87 [10]	1:00.68 [11]	1:12.06 [10]	0:35.72	1411.2
			Kathy O'Hara		200m	200m	(0:13.84)	(0:11.40)	(0:11.66)	(0:11.97)	(0:11.81)	(0:11.38)		

Scratched: Sausedge (2), Havin' Fun (14)

Report Created: Sat 14 November 2020 18:11 GMT (Note: Timing is based on position data)

- [] Ranking at each section and finish
- -:--- No data available at this section

NA No data available

 TAB
 Saddle cloth number

DNF Did not finish







Race 8: BASS FLOOR F&M BENCHMARK 78 HANDICAP - 1400m



14 November 2020 - 17:28

Track Rating: Good 3, Weather: Fine, Rail Position: True Entire

	ance [:] I Time	To Go es				1200m 0:13.22 (0:13.22)	1000m 0:24.25 (0:11.02)	800m 0:35.70 (0:11.45)	600m 0:48.00 (0:12.29)	400m 0:59.99 (0:11.99)	200m 1:11.41 (0:11.41)		
Rank	TAB	Horse	Barrier	Top Speed [km/h]	Fastest 200m							Last 600m	Distance Travelled [m]
11	7	STRAWB	5	67.1	0:11.38	0:13.39 [4]	0:24.77 [4]	0:36.42 [4]	0:48.43 [4]	1:00.15 [4]	1:11.82 [4]	0:35.37	1401.2
		Koby Jennings		1000m	1000m	(0:13.39)	(0:11.38)	(0:11.65)	(0:12.01)	(0:11.72)	(0:11.67)		
12	13	STRANGE CHARM	2	67.6	0:11.05	0:13.22 [1]	0:24.27 [2]	0:35.92 [2]	0:48.16 [2]	1:00.09 [2]	1:11.94 [8]	0:36.88	1407.4
		Regan Bayliss		1000m	1000m	(0:13.22)	(0:11.05)	(0:11.65)	(0:12.24)	(0:11.93)	(0:11.85)		
13	6	LUNA MIA	8	66.0	0:11.27	0:13.62 [7]	0:24.89 [6]	0:36.64 [6]	0:48.63 [7]	1:00.50 [8]	1:12.23 [11]	0:36.42	1410.9
		Tim Clark		1000m	1000m	(0:13.62)	(0:11.27)	(0:11.75)	(0:11.99)	(0:11.87)	(0:11.73)		

Scratched: Sausedge (2), Havin' Fun (14)

Report Created: Sat 14 November 2020 18:11 GMT (Note: Timing is based on position data)

- [] Ranking at each section and finish
- -:--- No data available at this section

NA No data available

TABSaddle cloth numberDNFDid not finish





Race 8: BASS FLOOR F&M BENCHMARK 78 HANDICAP - 1400m

14 November 2020 - 17:28



Track Rating: Good 3, Weather: Fine, Rail Position: True Entire

Distance To Go Field Times						Finish 1:23.40 (1:23.40)	Official Finish Time			
Ranl	TAE	B Horse	Barrier	Top Speed [km/h]	Fastest 200m				Last 600m	Distance Travelled [m]
1	5	GREAT NEWS	13	67.9	0:11.15	1:23.40 [1]	1:23.31		0:35.07	1408.8
		Brenton Avdulla		1000m	1000m	(0:11.97)				
2	1	ENCHANTED HEART Nash Rawiller	1	65.8 1000m	0:11.19 200m	1:23.42 [2]	1:23.33		0:34.99	1405.1
	2			66.1	0:11.26	(0:12.01)	1:23.67		0:34.68	1405.1
3	3	MISS EINSTEIN Jason Collett	11	200m	200m	1:23.73 [3] (0:11.85)	1:23.07		0:34.66	1405.1
4	10	DOMED	3	65.4	0:11.30	1:23.89 [4]	1:23.90		0:35.08	1404.7
		Sam Clipperton	-	1000m	1000m	(0:11.98)				
5	8	JOIGNY	12	64.7	0:11.34	1:23.99 [5]	1:23.93		0:35.01	1407.5
		Aaron Bullock		1000m	1000m	(0:11.96)				
6	11	SAAS FEE	4	65.9	0:11.33	1:24.05 [6]	1:24.00		0:35.46	1408.4
		James Innes Jnr		1000m	1000m	(0:12.11)				
7	4	WILLOWHEART	15	67.9	0:10.93	1:24.35 [7]	1:24.31		0:36.35	1406.9
		James McDonald		1000m	1000m	(0:12.71)				
8	12	BRIGHT RUBICK	14	64.3	0:11.55	1:24.56 [8]	1:24.48		0:35.58	1412.0
		Robbie Dolan		200m	200m	(0:12.14)				
9	9	ALMERHERI	7	65.7	0:11.30	1:24.65 [9]	1:24.52		0:35.84	1409.2
		Rachel King		1000m	1000m	(0:12.35)				
10	15	JUST FIELD	9	65.3	0:11.38	1:24.59 [10]	1:24.58		0:35.72	1411.2
		Kathy O'Hara		200m	200m	(0:12.53)				

Scratched: Sausedge (2), Havin' Fun (14)

Report Created: Sat 14 November 2020 18:11 GMT (Note: Timing is based on position data)

- [1 Ranking at each section and finish
- No data available at this section -1----

No data available NA

TAB Saddle cloth number DNF Did not finish DNT

Did not track

Page 25/30





Race 8: BASS FLOOR F&M BENCHMARK 78 HANDICAP - 1400m

14 November 2020 - 17:28



Track Rating: Good 3, Weather: Fine, Rail Position: True Entire

Field Times 1						Finish 1:23.40 (1:23.40)	Official Finish Time			
Rank TAB Horse		Barrier	Top Speed [km/h]	Fastest 200m			L	_ast 600m	Distance Travelled [m]	
11	7	STRAWB	5	67.1	0:11.38	1:23.80 [11]	1:24.68		0:35.37	1401.2
		Koby Jennings		1000m	1000m	(0:11.98)				
12	13	STRANGE CHARM	2	67.6	0:11.05	1:25.04 [12]	1:24.98		0:36.88	1407.4
		Regan Bayliss		1000m	1000m	(0:13.10)				
13	6	LUNA MIA	8	66.0	0:11.27	1:25.05 [13]	1:25.02		0:36.42	1410.9
		Tim Clark		1000m	1000m	(0:12.82)				

Scratched: Sausedge (2), Havin' Fun (14)

Report Created: Sat 14 November 2020 18:11 GMT (Note: Timing is based on position data)

[] Ranking at each section and finish

-:--.- No data available at this section

NA No data available

TABSaddle cloth numberDNFDid not finish





Newcastle NSW Professional Race 9: HUNTER VALLEY PREMIUM MEATS T-BONE STEAKS BENCHMARK 88 HANDICAP - 1300m



14 November 2020 - 18:00

Track Rating: Good 3, Weather: Fine, Rail Position: True Entire

Distance To Go Field Times						1200m 0:07.98 (0:07.98)	1000m 0:18.88 (0:10.90)	800m 0:30.01 (0:11.12)	600m 0:41.70 (0:11.68)	400m 0:53.28 (0:11.58)	200m 1:04.70 (0:11.41)		
Ran	k TA	B Horse	Barrier	Top Speed [km/h]	Fastest 200m							Last 600m	Distance Travelled [m]
1	9	THROUGH THE CRACKS	6	67.6	0:11.31	0:08.34 [8]	0:19.95 [8]	0:31.34 [8]	0:42.71 [8]	0:54.02 [8]	1:05.33 [6]	0:34.12	1328.8
		James McDonald		200m	400m	(0:08.34)	(0:11.61)	(0:11.39)	(0:11.37)	(0:11.31)	(0:11.31)		
2	12	2 EDISON	16	68.4	0:10.90	0:07.98 [1]	0:18.88 [1]	0:30.01 [1]	0:41.70 [1]	0:53.28 [1]	1:04.70 [1]	0:35.21	1311.5
		Joshua Parr		1000m	1000m	(0:07.98)	(0:10.90)	(0:11.13)	(0:11.69)	(0:11.58)	(0:11.42)		
3	5	CHAT	20	67.4	0:10.95	0:08.63 [12]	0:20.47 [12]	0:32.00 [12]	0:43.18 [12]	0:54.47 [12]	1:05.42 [9]	0:33.91	1326.3
		Nash Rawiller		200m	200m	(0:08.63)	(0:11.84)	(0:11.53)	(0:11.18)	(0:11.29)	(0:10.95)		
4	7	HILO	4	68.4	0:10.99	0:08.17 [3]	0:19.16 [3]	0:30.32 [4]	0:42.01 [4]	0:53.58 [4]	1:04.96 [3]	0:35.05	1312.3
		Rachel King		1000m	1000m	(0:08.17)	(0:10.99)	(0:11.16)	(0:11.69)	(0:11.57)	(0:11.38)		
5	16	AMERICANA MAGIC	7	67.2	0:11.07	0:08.20 [5]	0:19.47 [5]	0:30.54 [5]	0:42.20 [5]	0:53.73 [5]	1:04.99 [4]	0:34.86	1316.2
		Reece Jones		800m	800m	(0:08.20)	(0:11.27)	(0:11.07)	(0:11.66)	(0:11.53)	(0:11.26)		
6	14	TWO BIG FARI	3	67.9	0:11.00	0:08.19 [4]	0:19.19 [4]	0:30.29 [3]	0:41.95 [3]	0:53.56 [3]	1:04.91 [2]	0:35.21	1307.9
		Brenton Avdulla		1000m	1000m	(0:08.19)	(0:11.00)	(0:11.10)	(0:11.66)	(0:11.61)	(0:11.35)		
7	4	MR MARATHON MAN	14	66.4	0:11.26	0:08.32 [7]	0:19.72 [6]	0:30.98 [6]	0:42.36 [6]	0:53.89 [6]	1:05.24 [5]	0:35.16	1311.0
		Aaron Bullock		1000m	800m	(0:08.32)	(0:11.40)	(0:11.26)	(0:11.38)	(0:11.53)	(0:11.35)		
8	3	ROYAL CELEBRATION	18	66.5	0:11.22	0:08.43 [9]	0:20.15 [9]	0:31.55 [9]	0:42.93 [9]	0:54.26 [10]	1:05.48 [10]	0:34.04	1328.0
		Sam Clipperton		200m	200m	(0:08.43)	(0:11.72)	(0:11.40)	(0:11.38)	(0:11.33)	(0:11.22)		
9	11	ASHARANI	1	65.8	0:11.23	0:08.43 [10]	0:20.19 [10]	0:31.61 [10]	0:42.93 [9]	0:54.29 [11]	1:05.52 [11]	0:34.90	1316.9
		Jason Collett		200m	200m	(0:08.43)	(0:11.76)	(0:11.42)	(0:11.32)	(0:11.36)	(0:11.23)		
10	17	' IRUKANDJI	2	65.4	0:11.36	0:08.27 [6]	0:19.79 [7]	0:31.24 [7]	0:42.63 [7]	0:53.99 [7]	1:05.39 [8]	0:35.16	1309.8
		Tim Clark		200m	400m	(0:08.27)	(0:11.52)	(0:11.45)	(0:11.39)	(0:11.36)	(0:11.40)		

Scratched: General Soho (20), Eleven Eleven (6), Safado (19), Inanup (1), Intuition (2), Onslaught (18)

Report Created: Sat 14 November 2020 18:11 GMT (Note: Timing is based on position data)

- [] Ranking at each section and finish
- -:--- No data available at this section
- NA No data available

- TABSaddle cloth numberDNFDid not finish
- DNT Did not track
 - :k

Page 27/30





Newcastle NSW Professional **Race 9: HUNTER VALLEY PREMIUM MEATS T-BONE STEAKS BENCHMARK 88 HANDICAP - 1300m**



14 November 2020 - 18:00

Track Rating: Good 3, Weather: Fine, Rail Position: True Entire

Distance To Go Field Times						1200m 0:07.98 (0:07.98)	1000m 0:18.88 (0:10.90)	800m 0:30.01 (0:11.12)	600m 0:41.70 (0:11.68)	400m 0:53.28 (0:11.58)	200m 1:04.70 (0:11.41)		
Rank TAB Horse		Barrier	Top Speed [km/h]	Fastest 200m							Last 600m	Distance Travelled [m]	
11	15	PETROLOGY	8	65.9	0:11.12	0:08.63 [12]	0:20.58 [13]	0:32.03 [13]	0:43.23 [13]	0:54.54 [13]	1:05.66 [13]	0:34.67	1307.2
		Louise Day		200m	200m	(0:08.63)	(0:11.95)	(0:11.45)	(0:11.20)	(0:11.31)	(0:11.12)		
12	10	ROMANI GIRL	11	67.1	0:11.18	0:08.59 [11]	0:20.24 [11]	0:31.63 [11]	0:43.02 [11]	0:54.20 [9]	1:05.60 [12]	0:34.89	1329.5
		Tommy Berry		200m	400m	(0:08.59)	(0:11.65)	(0:11.39)	(0:11.39)	(0:11.18)	(0:11.40)		
13	13	DECROUX	15	65.8	0:11.19	0:08.74 [14]	0:20.82 [14]	0:32.30 [14]	0:43.49 [14]	0:54.81 [14]	1:06.19 [14]	0:35.03	1312.1
		Regan Bayliss		600m	600m	(0:08.74)	(0:12.08)	(0:11.48)	(0:11.19)	(0:11.32)	(0:11.38)		
14	8	REFLECTIVITY	13	70.3	0:10.97	0:08.10 [2]	0:19.07 [2]	0:30.07 [2]	0:41.77 [2]	0:53.42 [2]	1:05.35 [7]	0:36.94	1320.6
		Koby Jennings		1000m	1000m	(0:08.10)	(0:10.97)	(0:11.00)	(0:11.70)	(0:11.65)	(0:11.93)		

Scratched: General Soho (20), Eleven Eleven (6), Safado (19), Inanup (1), Intuition (2), Onslaught (18)

Report Created: Sat 14 November 2020 18:11 GMT (Note: Timing is based on position data)

- [1 Ranking at each section and finish
- No data available at this section -0----

No data available NA

TAB Saddle cloth number DNF

Did not finish





Newcastle NSW Professional **Race 9: HUNTER VALLEY PREMIUM MEATS T-BONE STEAKS BENCHMARK 88 HANDICAP - 1300m** 14 November 2020 - 18:00



Track Rating: Good 3, Weather: Fine, Rail Position: True Entire

Distance To Go Field Times						Finish 1:16.83 (1:16.83)	Official Finish Time		
Ran	k tae	B Horse	Barrier	Top Speed [km/h]	Fastest 200m			Last 600m	Distance Travelled [m]
1	9	THROUGH THE CRACKS	6	67.6	0:11.31	1:16.83 [1]	1:16.75	0:34.12	1328.8
		James McDonald		200m	400m	(0:11.50)			
2	12	EDISON	16	68.4	0:10.90	1:16.91 [2]	1:16.88	0:35.21	1311.5
		Joshua Parr		1000m	1000m	(0:12.21)			
3	5	CHAT	20	67.4	0:10.95	1:17.09 [3]	1:16.99	0:33.91	1326.3
		Nash Rawiller		200m	200m	(0:11.67)			
4	7	HILO	4	68.4	0:10.99	1:17.06 [4]	1:17.05	0:35.05	1312.3
		Rachel King		1000m	1000m	(0:12.10)			
5	16	AMERICANA MAGIC	7	67.2	0:11.07	1:17.06 [5]	1:17.07	0:34.86	1316.2
		Reece Jones		800m	800m	(0:12.07)			
6	14	TWO BIG FARI	3	67.9	0:11.00	1:17.16 [6]	1:17.09	0:35.21	1307.9
		Brenton Avdulla		1000m	1000m	(0:12.25)			
7	4	MR MARATHON MAN	14	66.4	0:11.26	1:17.52 [7]	1:17.57	0:35.16	1311.0
		Aaron Bullock		1000m	800m	(0:12.28)			
8	3	ROYAL CELEBRATION	18	66.5	0:11.22	1:16.97 [8]	1:17.57	0:34.04	1328.0
		Sam Clipperton		200m	200m	(0:11.49)			
9	11	ASHARANI	1	65.8	0:11.23	1:17.83 [9]	1:17.78	0:34.90	1316.9
		Jason Collett		200m	200m	(0:12.31)			
10	17	IRUKANDJI	2	65.4	0:11.36	1:17.79 [10]	1:17.79	0:35.16	1309.8
		Tim Clark		200m	400m	(0:12.40)			

Scratched: General Soho (20), Eleven Eleven (6), Safado (19), Inanup (1), Intuition (2), Onslaught (18)

Report Created: Sat 14 November 2020 18:11 GMT (Note: Timing is based on position data)

- [1 Ranking at each section and finish
- No data available at this section -)--,--,

No data available NA

TAB Saddle cloth number DNF Did not finish DNT

Did not track

Page 29/30





Newcastle NSW Professional Race 9: HUNTER VALLEY PREMIUM MEATS T-BONE STEAKS BENCHMARK 88 HANDICAP - 1300m 14 November 2020 - 18:00



Track Rating: Good 3, Weather: Fine, Rail Position: True Entire

Distance To Go Field Times			Finish 1:16.83 (1:16.83)	Official Finish Time						
Rank TAB Horse		Horse	Barrier	Top Speed [km/h]	Fastest 200m				Last 600m	Distance Travelled [m]
11	15	PETROLOGY	8	65.9	0:11.12	1:17.90 [11]	1:17.93		0:34.67	1307.2
		Louise Day		200m	200m	(0:12.24)				
12	10	ROMANI GIRL	11	67.1	0:11.18	1:17.91 [12]	1:17.94		0:34.89	1329.5
		Tommy Berry		200m	400m	(0:12.31)				
13	13	DECROUX	15	65.8	0:11.19	1:18.52 [13]	1:18.52		0:35.03	1312.1
		Regan Bayliss		600m	600m	(0:12.33)				
14	8	REFLECTIVITY	13	70.3	0:10.97	1:18.71 [14]	1:18.64		0:36.94	1320.6
		Koby Jennings		1000m	1000m	(0:13.36)				

Scratched: General Soho (20), Eleven Eleven (6), Safado (19), Inanup (1), Intuition (2), Onslaught (18)

Report Created: Sat 14 November 2020 18:11 GMT (Note: Timing is based on position data)

- [] Ranking at each section and finish
- -:--- No data available at this section
- NA No data available

TABSaddle cloth numberDNFDid not finish

